

6.5.2 The institution reviews its teaching learning process, structures & methodologies of operations and learning outcomes at periodic intervals through IQAC set up as per norms

## **INCREASED ACADEMIC ACHIEVEMENTS BY STUDENTS2022-2023**

Increased Pass percentage of outgoing students from 85% to 92.8% during

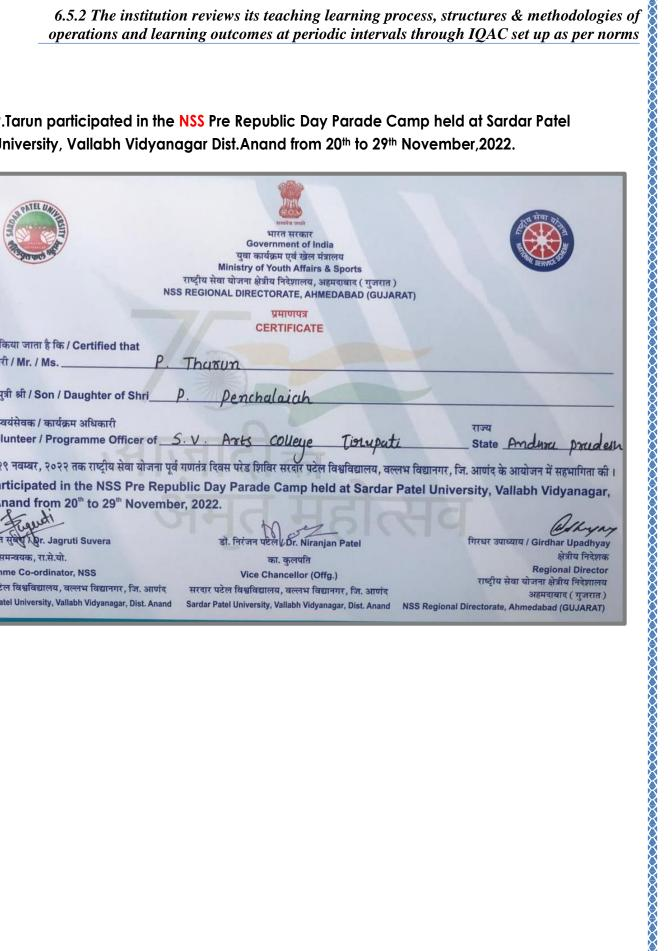
**INCREASED EXTRA CURRICULAR ACHIEVEMENTS BY STUDENTS2022-2023** 

1. Four Cadets have performed commendably well in the equestrian competitions at RDC 2023 held at New Delhi and Won medals



# 6.5.2 The institution reviews its teaching learning process, structures & methodologies of operations and learning outcomes at periodic intervals through IQAC set up as per norms

2 (A) R&V Regt NCC Col Prakash Kumar N **SVVUCampus** Officer Commanding **SVUPost** TIRUPATI-517 502 (AP) Ph:0877-2249271 V-509M/Pers(MS)1 Feb 2023 T Narayanamma, M.Com, Ph.D Principal SV Arts college Tirupati Repaired Main, RDC-2023 It gives me immense pleasure to inform you that our Cadets have performed commendably well in the equestrian competitions at RDC 2023 held at New Delhi. This unit was represented by 02 X SD Cdts and 02 X SW Cdts (all four from your institution) in the AP & T Directorate team of 10 Riders. The list of cadets who participated and the medals won by each is mentioned against their names please. REGT RANK NAME EVENT MEDAL SNO NO AP20 SDR SUO Y VINOD 01 (a) Veterans (a) Bronze KUMAR 543152 **Boys Dressage** REDDY (b) Veterans (b) Bronze **Boys Hacks** JUO AP20SDR SIVA PRASAD 02 **Novice Boys** Silver 543139 Tent Pegging AP20 SWR M K NANDINI 09 SGT Veterans Girls Bronze 543116 Hacks AP20 SWR 10 SGT G Gold Novice Girls PRAVALLIKA EA R 543117 Hacks I convey my heartiest felicitations to the creditworthy performers. Loculin 18h C

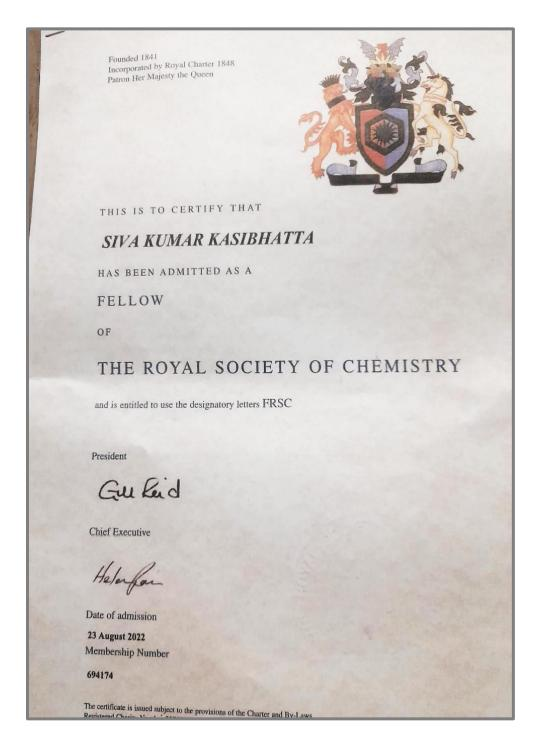


ने २० से २९ नवम्बर, २०२२ तक राष्ट्रीय सेवा योजना पूर्व गणतंत्र दिवस परेड शिविर सरदार पटेल विश्वविद्यालय, वल्लभ विद्यानगर, जि. आणंद के आयोजन मे has participated in the NSS Pre Republic Day Parade Camp held at Sardar Patel University, Vallabh Vi Dist. Anand from 20 <sup>th</sup> to 29 <sup>th</sup> November, 2022. डो. जागृति सुवर्ध पर. Jagruti Suvera कार्यक्रम समन्वयक, रा.से.यो. Programme Co-ordinator, NSS सरदार पटेल विश्वविद्यालय, वल्लभ विद्यानगर, जि. आणंद सरदार पटेल विश्वविद्यालय, वल्लभ विद्यानगर, जि. आणंद	Government of India gai andrahu एवं खेल मंत्रालय Ministry of Youth Affairs & Sports पाष्ट्रीय सेवा योजना क्षेत्रीय निरेशालय, अझमवबाद (गुजरात) NSS REGIONAL DIRECTORATE, AHMEDABAD (GUJARAT) NSS REGIONAL DIRECTORATE, AHMEDABAD (GUJARAT) NSS REGIONAL DIRECTORATE, AHMEDABAD (GUJARAT)         प्रमाणपत्र CERTIFICATE         प्रमाणित किव्या जाता है कि / Certified that श्री / कुमारी / Mr. / Ms P	1781.0	
Government of india Ministry of Youth Affairs & Sports Tugit सेवा योजना क्षेत्रीय निवेशालय, अहमरावाय ( गुजरात ) NSS REGIONAL DIRECTORATE, AHMEDABAD (GUJARAT) NSS REGIONAL DIRECTORATE, AHMEDABAD (GUJARAT) RUJA / सुपार्ग क्षे ती / Gentrified that श्री / कुमारी / Mr. / Ms P. Thurow RUJA / सुपार्ग क्षे श्री / Son / Daughter of Shri P. penchalaich T.R. A. Read that a faith of Shri P. penchalaich T.R. A. Read that a faith a third that the state of the	Government of India yarı andrahu yari aiyar i zineru Ministry of Youth Affairs & Sports Rucziu Ria i zineru Ministry of Youth Affairs & Sports Rucziu Ria i zineru NSS REGIONAL DIRECTORATE, AHMEDABAD (GUJARAT) NSS REGIONAL DIRECTORATE, AHMEDABAD (GUJARAT) RUTUR CERTIFICATE RUTUR RUTUR RUTUR RUTA / RUTA RUTA / RUTA	AND	isofra mah
Ministry of Youth Affairs & Sports         राष्ट्रीय सेवा योनना क्षेत्रीय निवेशालय, अहमवाबाद (गुनरात)         NSS REGIONAL DIRECTORATE, AHMEDABAD (GUJARAT)         प्रमाणपत्र         CERTIFICATE         प्रमाणित किया जाता है कि / Certified that         श्री / कुमारी / Mr. / Ms.         P.         Thuxum         सपुत्र / सुपुत्री श्री / Son / Daughter of Shri         P.         Penchalaich         राज्य         NSS Volunteer / Programme Officer of S. V.         Arts         COlleye       Tisupati         State       Amduna         ने २० से २९ नवम्बर, २०२२ तक राष्ट्रीय सेवा योजना पूर्व गणतंत्र दिवस परेड शिविर सरदार पटेल विश्वविद्यालय, वल्लभ विद्यानगर, जि. आणंद के आयोजन मे         has participated in the NSS Pre Republic Day Parade Camp held at Sardar Patel University, Vallabh Vi         Dist. Anand from 20 <sup>th</sup> to 29 <sup>th</sup> November, 2022.         डो. नगगति स्वर्ण पेटल विश्वविद्यालय, यल्प विद्यानगर, जि. आणंद         बार्यक्रम समन्यवक, रा.से.यो.         Programme Co-ordinator, NSS         सरदार पटेल विश्वविद्यालय, वल्लभ विद्यानगर, जि. आणंद         सरदार पटेल विश्वविद्यालय, वल्लभ विद्यानगर, जि. आणंद	Ministry of Youth Affairs & Sports Trefla सेवा योजना क्षेत्रीय निदेशालय, अक्षमयाबाद (गुजरात) NSS REGIONAL DIRECTORATE, AMMEDABAD (GUJARAT)	S S S S S S S S S S S S S S S S S S S	Government of India
NSS REGIONAL DIRECTORATE, AHMEDABAD (GUJARAT)         प्रमाणपत्र         CERTIFICATE         VHIPURA GAUI GILA         CERTIFICATE         VHIPURA         CERTIFICATE         VHIPURA         CERTIFICATE         VIII OUT GAUI GILA         (CERTIFICATE         The CERTIFICATE	NSS REGIONAL DIRECTORATE, AHMEDABAD (GUJARAT)         प्रमाणपत्र         CERTIFICATE         VIII UTURA         REGIONAL DIRECTORATE, AHMEDABAD (GUJARAT)         CERTIFICATE         VIII UTURA         REGIONAL DIRECTORATE, AHMEDABAD (GUJARAT)         CERTIFICATE         VIII OLITATION         REGIONAL DIRECTORATE, AMEDABAD (GUJARAT)         REGIONAL DIRECTORATE, AMEDABAD (GUJARAT)         The Certified that         ATTEL Colspan="2">COLSPANE COLLEGE         VIIII OLITATION         The Colspan= 2         The Colspan= 2         The Colspan= 2	C. C	Ministry of Youth Affairs & Sports
CERTIFICATE         प्रमाणित किया जाता है कि / Certified that         श्री / कुमारी / Mr. / Ms.       P. Thuroum         सपुत्र / सुपुत्री श्री / Son / Daughter of Shri       P. Thuroum         सपुत्र / सुपुत्री श्री / Son / Daughter of Shri         P. Denchalaich       राज्य         सपुत्र / सुपुत्री श्री / Son / Daughter of Shri         P. Denchalaich       राज्य         Russ Volunteer / Programme Officer of S. V. Arts Colleye Tistupati         A 20 से 29 नवम्बर, 2022 तक राष्ट्रीय सेवा योजना पूर्व गणतंत्र दिवस परेड शिविर सरदार पटेल विश्वविद्यालय, वल्लभ विद्यानगर, जि. आणंद के आयोजन मे         has participated in the NSS Pre Republic Day Parade Camp held at Sardar Patel University, Vallabh Vi         Dist. Anand from 20 <sup>th</sup> to 29 <sup>th</sup> November, 2022.         डो. जागृति सुर्था भेष्ट. Jagruti Suvera         कार्यक्रम समन्वयक, रा.स.यो.         Programme Co-ordinator, NSS         सरदार पटेल विश्वविद्यालय, बल्लभ विद्यानगर, जि. आणंद         सरदार पटेल विश्वविद्यालय, बल्लभ विद्यानगर, जि. आणंद	CERTIFICATE         प्रमाणित किया जाता है कि / Certified that         श्री / कुमारी / Mr. / Ms.       P. Thuxum         सपुत्र / सुपुत्री श्री / Son / Daughter of Shri       P. Penchalaich         सपुत्र / सुपुत्री श्री / Son / Daughter of Shri         P. Denchalaich		NSS REGIONAL DIRECTORATE, AHMEDABAD (GUJARAT)
प्रमाणित किया जाता है कि / Certified that श्री / कुमारी / Mr. / MsP. Thuroun सपुत्र / सुपुत्री श्री / Son / Daughter of ShriP. <u>Penchalaich</u> रा.सं.यो. स्वयंसेवक / कार्यक्रम अधिकारी NSS Volunteer / Programme Officer of <u>S. V. Arts Colleye</u> <u>Tinupati</u> State <u>Andura</u> ने २० से २९ नवम्बर, २०२२ तक राष्ट्रीय सेवा योजना पूर्व गणतंत्र दिवस परेड शिविर सरदार पटेल विश्वविद्यालय, वल्लभ विद्यानगर, जि. आणंद के आयोजन मे has participated in the NSS Pre Republic Day Parade Camp held at Sardar Patel University, Vallabh Vi Dist. Anand from 20 <sup>th</sup> to 29 <sup>th</sup> November, 2022. डो. जागृति सुबर्ग पुरु. Jagruti Suvera कार्यक्रम समन्वयक, रा.सं.यो. Programme Co-ordinator, NSS सरदार पटेल विश्वविद्यालय, वल्लभ विद्यानगर, जि. आणंद सरदार पटेल विश्वविद्यालय, वल्लभ विद्यानगर, जि. आणंद	प्रमाणित किया जाता है कि / Certified that         श्री / कुमारी / Mr. / Ms.       P. Thuxun         सपुत्र / सुपुत्री श्री / Son / Daughter of Shri       P. Penchalaich         राज्य       राज्य         राज्य       State Andunat         NSS Volunteer / Programme Officer of S. V. Arts Colleye Tistupati       State Andunat         ने २० से २९ नवम्बर, २०२२ तक राष्ट्रीय सेवा योजना पूर्व गणतंत्र दिवस परेड शिविर सरदार पटेल विश्वविद्यालय, बल्लभ विद्यानगर, जि. आणंद के आयोजन में         has participated in the NSS Pre Republic Day Parade Camp held at Sardar Patel University, Vallabh Vie         Dist. Anand from 20 <sup>th</sup> to 29 <sup>th</sup> November, 2022.         डो. नगगति सुप्राण्ठ. Jagruti Suvera         कार्यक्रम समन्यवक, रा.से.यो.         Programme Coordinator, NSS         सरदार पटेल विश्वविद्यालय, बल्लभ विद्यानगर, जि. आणंद         सरदार पटेल विश्वविद्यालय, बल्लभ विद्यानगर, जि. आणंद		
सपुत्र / सपुत्री श्री / Son / Daughter of Shri       P.       Penchalaich         राज्य       राज्य         NSS Volunteer / Programme Officer of       S. V.       Arets       Colleye       Tinupati       State       Anduration         ने २० से २९ नवम्बर, २०२२ तक राष्ट्रीय सेवा योजना पूर्व गणतंत्र दिवस परेड शिविर सरदार पटेल विश्वविद्यालय, वल्लभ विद्यानगर, जि. आणंद के आयोजन मे       Anduration       State       Anduration         ने २० से २९ नवम्बर, २०२२ तक राष्ट्रीय सेवा योजना पूर्व गणतंत्र दिवस परेड शिविर सरदार पटेल विश्वविद्यालय, वल्लभ विद्यानगर, जि. आणंद के आयोजन मे       Anduration       State       Anduration         के २० से २९ नवम्बर, २०२२ तक राष्ट्रीय सेवा योजना पूर्व गणतंत्र दिवस परेड शिविर सरदार पटेल विश्वविद्यालय, वल्लभ विद्यानगर, जि. आणंद के आयोजन मे       Tisu       State       Anduration         के २० से २९ नवम्बर, २०२२ तक राष्ट्रीय सेवा योजना पूर्व गणतंत्र दिवस परेड शिविर सरदार पटेल विश्वविद्यालय, वल्लभ विद्यानगर, जि. आणंद के आयोजन मे       Tisu       State       Anduration         मे       २० से २९ नवम्बर, २०२२ तक राष्ट्रीय सेवा योजना पूर्व गणतंत्र दिवस परेड शिविर सरदार पटेल विश्वविद्यालय, वल्लभ विद्यानगर, जि. आणं का का कुलपति       Tisu       Tisu         मारदार पटेल विश्वविद्यालय, वल्लभ विद्यानगर, जि. आणं स्पर, पटेल विश्वविद्यानय, वल्लभ विद्यानगर, जि. आणं स्पर       सरदार पटेल विश्वविद्यानय, जि       Regi         सरदार पटेल विश्वविद्यालय, वल्लभ विद्यानगर, जि. आणं स्वर परेल विश्वविद्यालय, वल्लभ विद्यानय, जि       अप्रय       अप्रय	सपुत्र / सपुत्री श्री / Son / Daughter of Shri       P.       Penchalaich         रा.से.यो. स्वयंसेवक / कार्यक्रम अधिकारी       राज्य         NSS Volunteer / Programme Officer of       S. V. Arts Colleye       Tinupati       State Andura         ने २० से २९ नवम्बर, २०२२ तक राष्ट्रीय सेवा योजना पूर्व गणतंत्र दिवस परेड शिविर सरदार पटेल विश्वविद्यालय, वल्लभ विद्यानगर, जि. आणंद के आयोजन में       Andura         has participated in the NSS Pre Republic Day Parade Camp held at Sardar Patel University, Vallabh Vie       Intervention         Dist. Anand from 20 <sup>th</sup> to 29 <sup>th</sup> November, 2022.       si. निरंजन पटेल Vor. Niranjan Patel       Intervention         कार्यक्रम समन्वयक, रा.से.यो.       का. कुलपति       Region         Programme Co-ordinator, NSS       Vice Chancellor (Offg.)       Tregit सेवा योजना के         सरदार पटेल विश्वविद्यालय, वल्लभ विद्यानगर, जि. आणंद       सरदार पटेल विश्वविद्यालय, वल्लभ विद्यानगर, जि. आणंद       Negle		that
रा.से.यो. स्वयंसेवक / कार्यक्रम अधिकारी NSS Volunteer / Programme Officer of <u>S.V. Arets</u> <u>College</u> <u>Tinupati</u> <u>State</u> <u>Anduar</u> ने २० से २९ नवम्बर, २०२२ तक राष्ट्रीय सेवा योजना पूर्व गणतंत्र दिवस परेड शिविर सरदार पटेल विश्वविद्यालय, वल्लभ विद्यानगर, जि. आणंद के आयोजन मे has participated in the NSS Pre Republic Day Parade Camp held at Sardar Patel University, Vallabh Vi Dist. Anand from 20 <sup>th</sup> to 29 <sup>th</sup> November, 2022. <u></u> <u></u> <u></u> <u></u> <u></u> <u></u> <u></u> <u></u> <u></u> <u></u> <u></u> <u></u> <u></u> <u></u> <u></u> <u></u> <u></u> <u></u> <u></u> <u></u> <u></u> <u></u> <u></u> <u></u> <u></u> <u></u> <u></u> <u></u> <u></u> <u></u> <u></u> <u></u> <u></u> <u></u> <u></u> <u></u> <u></u> <u></u> <u></u> <u></u> <u></u> <u></u> <u></u> <u></u> <u></u> <u></u> <u></u> <u></u> <u></u> <u></u> <u></u> <u></u> <u></u> <u></u> <u></u> <u></u> <u></u> <u></u> <u></u> <u></u> <u></u> <u></u> <u></u> <u></u> <u></u> <u></u> <u></u> <u></u> <u></u> <u></u> <u></u> <u></u> <u></u> <u></u> <u></u> <u></u> <u></u> <u></u> <u></u> <u></u> <u></u> <u></u> <u></u> <u></u> <u></u> <u></u> <u></u> <u></u> <u></u> <u></u> <u></u> <u></u> <u></u> <u></u> <u></u> <u></u> <u></u> <u></u> <u></u> <u></u> <u></u> <u></u> <u></u> <u></u> <u></u> <u></u> <u></u> <u></u> <u></u> <u></u> <u></u> <u></u> <u></u> <u></u> <u></u> <u></u> <u></u> <u></u> <u></u> <u></u> <u></u> <u></u> <u></u> <u></u> <u></u> <u></u> <u></u> <u></u> <u></u> <u></u> <u></u> <u></u> <u></u> <u></u> <u></u> <u></u> <u></u> <u></u> <u></u> <u></u> <u></u> <u></u> <u></u> <u></u> <u></u> <u></u> <u></u> <u></u> <u></u> <u></u> <u></u> <u></u> <u></u> <u></u> <u></u> <u></u> <u></u> <u></u> <u></u> <u></u> <u></u> <u></u> <u></u> <u></u> <u></u> <u></u> <u></u> <u></u> <u></u> <u></u> <u></u> <u></u> <u></u> <u></u> <u></u> <u></u> <u></u> <u></u> <u></u> <u></u> <u></u> <u></u> <u></u> <u></u> <u></u> <u></u> <u></u> <u></u> <u></u> <u></u> <u></u> <u></u> <u></u> <u></u> <u></u> <u></u> <u></u> <u></u> <u></u> <u></u> <u></u> <u></u> <u></u> <u></u> <u></u> <u></u> <u></u> <u></u> <u></u> <u></u> <u></u> <u></u> <u></u> <u></u> <u></u> <u></u> <u></u> <u></u> <u></u> <u></u> <u></u> <u></u> <u></u> <u></u> <u></u> <u></u> <u></u> <u></u> <u></u> <u></u> <u></u>	रा.से.यो. स्वयंसेवक / कार्यक्रम अधिकारी NSS Volunteer / Programme Officer of <u>S. V. Arts</u> <u>Colleye</u> <u>Tinupati</u> State <u>Andura</u> ने २० से २९ नवम्बर, २०२२ तक राष्ट्रीय सेवा योजना पूर्व गणतंत्र दिवस परेड शिविर सरदार पटेल विश्वविद्यालय, वल्लभ विद्यानगर, जि. आणंद के आयोजन में has participated in the NSS Pre Republic Day Parade Camp held at Sardar Patel University, Vallabh Vie Dist. Anand from 20 <sup>th</sup> to 29 <sup>th</sup> November, 2022. 	श्री / कुमारी / Mr. / Ms	P. Thurun
रा.से.यो. स्वयंसेवक / कार्यक्रम अधिकारी NSS Volunteer / Programme Officer of <u>S.V. Arts</u> <u>College</u> <u>Tinupati</u> <u>State</u> <u>Anduar</u> Art 28 नवम्बर, २०२२ तक राष्ट्रीय सेवा योजना पूर्व गणतंत्र दिवस परेड शिविर सरदार पटेल विश्वविद्यालय, वल्लभ विद्यानगर, जि. आणंद के आयोजन मे has participated in the NSS Pre Republic Day Parade Camp held at Sardar Patel University, Vallabh Vi Dist. Anand from 20 <sup>th</sup> to 29 <sup>th</sup> November, 2022. si. जागृति सुवर्ग Ar. Jagruti Suvera कार्यक्रम समन्वयक, रा.से.यो. Programme Co-ordinator, NSS सरदार पटेल विश्वविद्यालय, बल्लभ विद्यानगर, जि. आणंद सरदार पटेल विश्वविद्यालय, बल्लभ विद्यानगर, जि. आणंद	ता.से.यो. स्वयंसेवक / कार्यक्रम अधिकारी NSS Volunteer / Programme Officer of <u>S.V. Arts</u> <u>College</u> <u>Tinupati</u> State <u>Andura</u> ते २० से २९ नवम्बर, २०२२ तक राष्ट्रीय सेवा योजना पूर्व गणतंत्र दिवस परेड शिविर सरदार पटेल विश्वविद्यालय, वल्लभ विद्यानगर, जि. आणंद के आयोजन में has participated in the NSS Pre Republic Day Parade Camp held at Sardar Patel University, Vallabh Vie Dist. Anand from 20 <sup>th</sup> to 29 <sup>th</sup> November, 2022. डो. जागृति संबंध प्रेष्ट, Jagruti Suvera कार्यक्रम समन्वयक, रा.से.यो. Programme Co-ordinator, NSS सरदार पटेल विश्वविद्यालय, बल्लभ विद्यानगर, जि. आणंद सरदार पटेल विश्वविद्यालय, बल्लभ विद्यानगर, जि. आणंद	सुपुत्र / सुपुत्री श्री / Son / Daughter of	of Shri P. Penchalaiah
NSS Volunteer / Programme Officer of <u>S. V. Arts</u> <u>College</u> <u>Tipupati</u> <u>State</u> <u>Anduar</u> Triange <u>State</u> <u>Anduar</u> Triange <u>State</u> <u>Anduar</u> State <u>Anduar</u>	NSS Volunteer / Programme Officer of <u>S. V. Arts</u> <u>College</u> <u>Tinuputi</u> State <u>Andrea</u> t vo th vo th vo th vo the state and an analysis of the state and the	रा.से.यो. स्वयंसेवक / कार्यक्रम अधिकारी	
ने २० से २९ नवम्बर, २०२२ तक राष्ट्रीय सेवा योजना पूर्व गणतंत्र दिवस परेड शिविर सरदार पटेल विश्वविद्यालय, वल्लभ विद्यानगर, जि. आणंद के आयोजन मे has participated in the NSS Pre Republic Day Parade Camp held at Sardar Patel University, Vallabh Vi Dist. Anand from 20 <sup>th</sup> to 29 <sup>th</sup> November, 2022. 	ने २० से २९ नवम्बर, २०२२ तक राष्ट्रीय सेवा योजना पूर्व गणतंत्र दिवस परेड शिविर सरदार पटेल विश्वविद्यालय, वल्लभ विद्यानगर, जि. आणंद के आयोजन में has participated in the NSS Pre Republic Day Parade Camp held at Sardar Patel University, Vallabh Vi Dist. Anand from 20 <sup>th</sup> to 29 <sup>th</sup> November, 2022. बो. नारंजन पटेल Dr. Niranjan Patel कार्यक्रम समन्वयक, रा.से.यो. Programme Co-ordinator, NSS सरदार पटेल विश्वविद्यालय, वल्लभ विद्यानगर, जि. आणंद सरदार पटेल विश्वविद्यालय, वल्लभ विद्यानगर, जि. आणंद		
		has participated in the NSS	Pre Republic Day Parade Camp held at Sardar Patel University, Vallabh V
		has participated in the NSS Dist. Anand from 20 <sup>th</sup> to 29 <sup>th</sup> डो. जागृति सुविध प्रि. Jagruti Suvera कार्यक्रम समन्वयक, रा.से.यो. Programme Co-ordinator, NSS सरदार पटेल विश्वविद्यालय, वल्लभ विद्यानगर	s Pre Republic Day Parade Camp held at Sardar Patel University, Vallabh V November, 2022. डॉ. निरंजन पटल Dr. Niranjan Patel का. कुलपति Vice Chancellor (Offg.) र, जि. आणंद सरदार पटेल विश्वविद्यालय, बल्लभ विद्यानगर, जि. आणंद अहम
		has participated in the NSS Dist. Anand from 20 <sup>th</sup> to 29 <sup>th</sup> डो. जागृति सुविध प्रि. Jagruti Suvera कार्यक्रम समन्वयक, रा.से.यो. Programme Co-ordinator, NSS सरदार पटेल विश्वविद्यालय, वल्लभ विद्यानगर	s Pre Republic Day Parade Camp held at Sardar Patel University, Vallabh V November, 2022. डॉ. निरंजन पटल Dr. Niranjan Patel का. कुलपति Vice Chancellor (Offg.) र, जि. आणंद सरदार पटेल विश्वविद्यालय, बल्लभ विद्यानगर, जि. आणंद अहम
		has participated in the NSS Dist. Anand from 20 <sup>th</sup> to 29 <sup>th</sup> डो. जागृति सुविध प्रि. Jagruti Suvera कार्यक्रम समन्वयक, रा.से.यो. Programme Co-ordinator, NSS सरदार पटेल विश्वविद्यालय, वल्लभ विद्यानगर	s Pre Republic Day Parade Camp held at Sardar Patel University, Vallabh V November, 2022. डॉ. निरंजन पटल Dr. Niranjan Patel का. कुलपति Vice Chancellor (Offg.) र, जि. आणंद सरदार पटेल विश्वविद्यालय, बल्लभ विद्यानगर, जि. आणंद अहम
		has participated in the NSS Dist. Anand from 20 <sup>th</sup> to 29 <sup>th</sup> डो. जागृति सुविध प्रि. Jagruti Suvera कार्यक्रम समन्वयक, रा.से.यो. Programme Co-ordinator, NSS सरदार पटेल विश्वविद्यालय, वल्लभ विद्यानगर	s Pre Republic Day Parade Camp held at Sardar Patel University, Vallabh V November, 2022. डॉ. निरंजन पटल Dr. Niranjan Patel का. कुलपति Vice Chancellor (Offg.) र, जि. आणंद सरदार पटेल विश्वविद्यालय, बल्लभ विद्यानगर, जि. आणंद अहम
		has participated in the NSS Dist. Anand from 20 <sup>th</sup> to 29 <sup>th</sup> डो. जागृति सुविध प्रि. Jagruti Suvera कार्यक्रम समन्वयक, रा.से.यो. Programme Co-ordinator, NSS सरदार पटेल विश्वविद्यालय, वल्लभ विद्यानगर	s Pre Republic Day Parade Camp held at Sardar Patel University, Vallabh V November, 2022. डॉ. निरंजन पटल Dr. Niranjan Patel का. कुलपति Vice Chancellor (Offg.) र, जि. आणंद सरदार पटेल विश्वविद्यालय, बल्लभ विद्यानगर, जि. आणंद अहम
		has participated in the NSS Dist. Anand from 20 <sup>th</sup> to 29 <sup>th</sup> डो. जागृति सुविध प्रि. Jagruti Suvera कार्यक्रम समन्वयक, रा.से.यो. Programme Co-ordinator, NSS सरदार पटेल विश्वविद्यालय, वल्लभ विद्यानगर	s Pre Republic Day Parade Camp held at Sardar Patel University, Vallabh V November, 2022. डॉ. निरंजन पटल Dr. Niranjan Patel का. कुलपति Vice Chancellor (Offg.) र, जि. आणंद सरदार पटेल विश्वविद्यालय, बल्लभ विद्यानगर, जि. आणंद अहम
		has participated in the NSS Dist. Anand from 20 <sup>th</sup> to 29 <sup>th</sup> डो. जागृति सुविध प्रि. Jagruti Suvera कार्यक्रम समन्वयक, रा.से.यो. Programme Co-ordinator, NSS सरदार पटेल विश्वविद्यालय, वल्लभ विद्यानगर	s Pre Republic Day Parade Camp held at Sardar Patel University, Vallabh V November, 2022. डॉ. निरंजन पटल Dr. Niranjan Patel का. कुलपति Vice Chancellor (Offg.) र, जि. आणंद सरदार पटेल विश्वविद्यालय, बल्लभ विद्यानगर, जि. आणंद अहम
		has participated in the NSS Dist. Anand from 20 <sup>th</sup> to 29 <sup>th</sup> डो. जागृति सुविध प्रि. Jagruti Suvera कार्यक्रम समन्वयक, रा.से.यो. Programme Co-ordinator, NSS सरदार पटेल विश्वविद्यालय, वल्लभ विद्यानगर	s Pre Republic Day Parade Camp held at Sardar Patel University, Vallabh V November, 2022. डॉ. निरंजन पटल Dr. Niranjan Patel का. कुलपति Vice Chancellor (Offg.) र, जि. आणंद सरदार पटेल विश्वविद्यालय, बल्लभ विद्यानगर, जि. आणंद अहम
		has participated in the NSS Dist. Anand from 20 <sup>th</sup> to 29 <sup>th</sup> डो. जागृति सुविध प्रि. Jagruti Suvera कार्यक्रम समन्वयक, रा.से.यो. Programme Co-ordinator, NSS सरदार पटेल विश्वविद्यालय, वल्लभ विद्यानगर	s Pre Republic Day Parade Camp held at Sardar Patel University, Vallabh V November, 2022. डॉ. निरंजन पटल Dr. Niranjan Patel का. कुलपति Vice Chancellor (Offg.) र, जि. आणंद सरदार पटेल विश्वविद्यालय, बल्लभ विद्यानगर, जि. आणंद अहम
		has participated in the NSS Dist. Anand from 20 <sup>th</sup> to 29 <sup>th</sup> डो. जागृति सुविध प्रि. Jagruti Suvera कार्यक्रम समन्वयक, रा.से.यो. Programme Co-ordinator, NSS सरदार पटेल विश्वविद्यालय, वल्लभ विद्यानगर	s Pre Republic Day Parade Camp held at Sardar Patel University, Vallabh V November, 2022. डॉ. निरंजन पटल Dr. Niranjan Patel का. कुलपति Vice Chancellor (Offg.) र, जि. आणंद सरदार पटेल विश्वविद्यालय, बल्लभ विद्यानगर, जि. आणंद अहम
		has participated in the NSS Dist. Anand from 20 <sup>th</sup> to 29 <sup>th</sup> डो. जागृति सुविध प्रि. Jagruti Suvera कार्यक्रम समन्वयक, रा.से.यो. Programme Co-ordinator, NSS सरदार पटेल विश्वविद्यालय, वल्लभ विद्यानगर	s Pre Republic Day Parade Camp held at Sardar Patel University, Vallabh V November, 2022. डॉ. निरंजन पटल Dr. Niranjan Patel का. कुलपति Vice Chancellor (Offg.) र, जि. आणंद सरदार पटेल विश्वविद्यालय, बल्लभ विद्यानगर, जि. आणंद अहम
		has participated in the NSS Dist. Anand from 20 <sup>th</sup> to 29 <sup>th</sup> डो. जागृति सुविध प्रि. Jagruti Suvera कार्यक्रम समन्वयक, रा.से.यो. Programme Co-ordinator, NSS सरदार पटेल विश्वविद्यालय, वल्लभ विद्यानगर	s Pre Republic Day Parade Camp held at Sardar Patel University, Vallabh V November, 2022. डॉ. निरंजन पटल Dr. Niranjan Patel का. कुलपति Vice Chancellor (Offg.) र, जि. आणंद सरदार पटेल विश्वविद्यालय, बल्लभ विद्यानगर, जि. आणंद अहम
		has participated in the NSS Dist. Anand from 20 <sup>th</sup> to 29 <sup>th</sup> डो. जागृति सुविध प्रि. Jagruti Suvera कार्यक्रम समन्वयक, रा.से.यो. Programme Co-ordinator, NSS सरदार पटेल विश्वविद्यालय, वल्लभ विद्यानगर	s Pre Republic Day Parade Camp held at Sardar Patel University, Vallabh V November, 2022. डॉ. निरंजन पटल Dr. Niranjan Patel का. कुलपति Vice Chancellor (Offg.) र, जि. आणंद सरदार पटेल विश्वविद्यालय, बल्लभ विद्यानगर, जि. आणंद अहम
		has participated in the NSS Dist. Anand from 20 <sup>th</sup> to 29 <sup>th</sup> डो. जागृति सुबेध प्रि. Jagruti Suvera कार्यक्रम समन्वयक, रा.से.यो. Programme Co-ordinator, NSS सरदार पटेल विश्वविद्यालय, वल्लभ विद्यानगर	s Pre Republic Day Parade Camp held at Sardar Patel University, Vallabh V November, 2022. डॉ. निरंजन पटल Dr. Niranjan Patel का. कुलपति Vice Chancellor (Offg.) र, जि. आणंद सरदार पटेल विश्वविद्यालय, बल्लभ विद्यानगर, जि. आणंद अहम
		has participated in the NSS Dist. Anand from 20 <sup>th</sup> to 29 <sup>th</sup> डो. जागृति सुविध प्रि. Jagruti Suvera कार्यक्रम समन्वयक, रा.से.यो. Programme Co-ordinator, NSS सरदार पटेल विश्वविद्यालय, वल्लभ विद्यानगर	s Pre Republic Day Parade Camp held at Sardar Patel University, Vallabh V November, 2022. डॉ. निरंजन पटल Dr. Niranjan Patel का. कुलपति Vice Chancellor (Offg.) र, जि. आणंद सरदार पटेल विश्वविद्यालय, बल्लभ विद्यानगर, जि. आणंद अहम

6.5.2 The institution reviews its teaching learning process, structures & methodologies of operations and learning outcomes at periodic intervals through IQAC set up as per norms

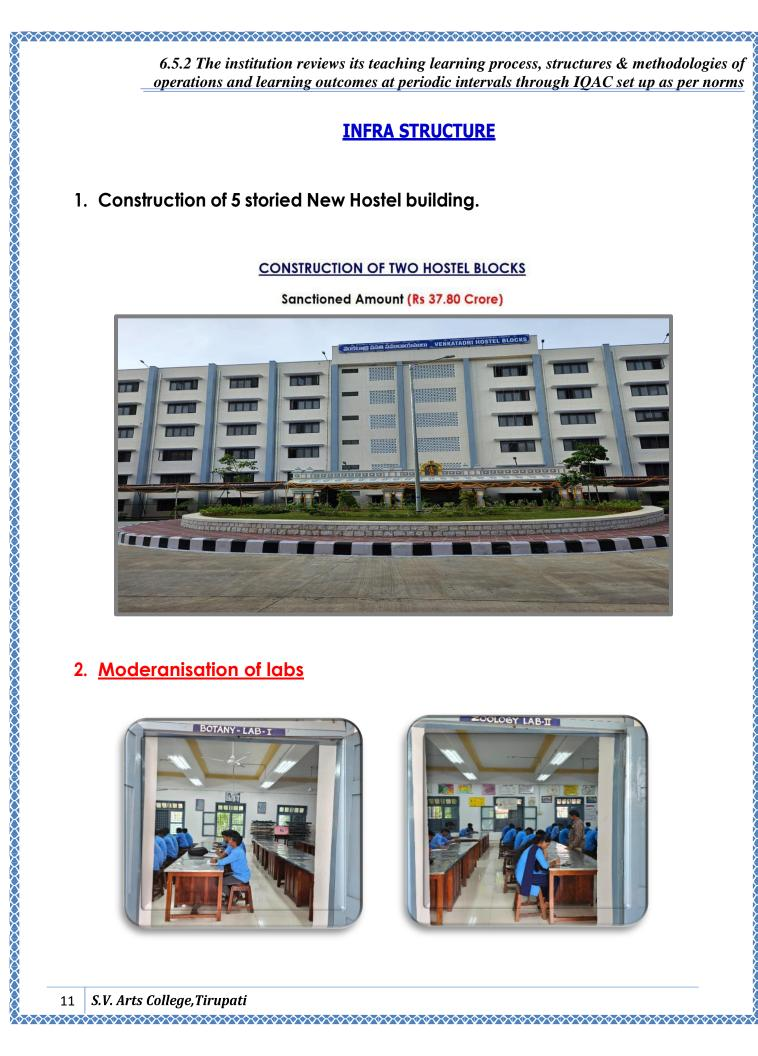
## **INCREASED FACULTY ACHIEVEMENTS**

# 1. Dr K.Siva Kumar Associate Professor of Chemistry was admitted as a Fellow of the Royal Society of Chemistry.



Correct SOCIETY       Science Park, Milton Road Cambridge CB4 0WF, UK         Equation of the society of
Comparison Contents       Cambridge CB4 0WF, UK         Tel +44 (0) 1223 420066       Email membership@rsc.org         www.rsc.org       www.rsc.org         Professor S K KASIBHATTA FRSC       13:32 0         Santinagar, K.T. Road       Timpati         Timpati       Timpati         TINDAT       Santinagar, K.T. Road         Timpati       Timpati         Timpati       Timpati         Timpati       Timpati         Timpati       Timpati         Timpati       Timpati         Sangust 2022       Dar         Dear Professor KASIBHATTA       Congratulations, we're delighted to inform you that you have been admitted as a Fellow of the Royal Society of Chemistry. As a Fellow of recently admitted Fellows which will be published in The Times (London) newspaper in the near future and we will send you a complimentary copy when this occurs.         Your referees have not been notified of the outcome of your application as we believe applicatis prefer to d
In the result of the set of the s
Professor S K KASIBHATTA FRSC 18-1-32 D Santinager, K.T. Road Tirupati TIRUPATI Andra Pradesh 517507 NDIA Our Ref: 694174 23 August 2022 Dear Professor KASIBHATTA Congratulations, we're delighted to inform you that you have been admitted as a Fellow of the Royal Society of Chemistry. As a Fellow you are entitled to use the designatory letters FRSC after your name. I am pleased to inform you that your name will be included in a list of recently admitted Fellows which will be published in The Times (London) newspaper in the near future and we will send you a complimentary copy when this occurs. Your referees have not been notified of the outcome of your application as we believe applicants prefer to do this themselves. The enclosed guide to your membership includes details of the benefits and services available to you as a Fellow (FRSC). These include: A personal copy of <i>Chemistry World</i> delivered each month Complementary access to the Royal Society of Chemistry Journals Archive, 1 free online journal of your choice and access to 25 All specialist divisions and up to three interest groups at no additional accest
<ul> <li>18-132 D Santinager, K.T. Road Trupati TRUPATI Andra Pradesh517507 INDIA</li> <li>Our Ref: 694174 23 August 2022</li> <li>Dear Professor KASIBHATTA</li> <li>Congratulations, we're delighted to inform you that you have been admitted as a Fellow of the Royal Society of Chemistry. As a Fellow you are entitled to use the designatory letters FRSC after your name. I am pleased to inform you that your name will be included in a list of recently admitted Fellows which will be published in The Times (London) newspaper in the near future and we will send you a complimentary copy when this occurs.</li> <li>Your referees have not been notified of the outcome of your application as we believe applicants prefer to do this themselves.</li> <li>The enclosed guide to your membership includes details of the benefits and services available to you as a Fellow (FRSC). These include: A personal copy of <i>Chemistry World</i> delivered each month Complementary access to the Royal Society of Chemistry Journals Archive, 1 free online journal of your choice and access to 25 adlitonal article downloads including e-book chapters All specialist divisions and up to three interest groups at no additional cost</li> </ul>
<ul> <li>18-1-32 D Santinagar, K.T. Road Tirupati TIRUPATI Andra Pradesh517507 INDIA</li> <li>Our Ref: 694174 23 August 2022</li> <li>Dear Professor KASIBHATTA</li> <li>Congratulations, we're delighted to inform you that you have been admitted as a Fellow of the Royal Society of Chemistry. As a Fellow you are entitled to use the designatory letters FRSC after your name. I am pleased to inform you that your name will be included in a list of recently admitted Fellows which will be published in The Times (London) newspaper in the near future and we will send you a complimentary copy when this occurs.</li> <li>Your referees have not been notified of the outcome of your application as we believe applicants prefer to do this themselves.</li> <li>The enclosed guide to your membership includes details of the benefits and services available to you as a Fellow (FRSC). These include: A personal copy of <i>Chemistry World</i> delivered each month Complementary access to the Royal Society of Chemistry Journals Archive, 1 free online journal of your choice and access to 25 additional article downloads including e-book chapters All specialist divisions and up to three interest groups at no additional cost</li> </ul>
TRUPATI Andra Pradesh517507 INDIA Our Ref: 694174 23 August 2022 Dear Professor KASIBHATTA Congratulations, we're delighted to inform you that you have been admitted as a Fellow of the Royal Society of Chemistry. As a Fellow you are entitled to use the designatory letters FRSC after your name. I am pleased to inform you that your name will be included in a list of recently admitted reflows which will be published in The Times (London) newspaper in the near future and we will send you a complimentary copy when this occurs. Your referees have not been notified of the outcome of your application as we believe applicants prefer to do this themselves. The enclosed guide to your membership includes details of the benefits and services available to you as a Fellow (FRSC). These include: A personal copy of <i>Chemistry World</i> delivered each month Complementary access to the Royal Society of Chemistry Journals Archive, 1 free online journal of your choice and access to 25 adli specialist divisions and up to three interest groups at no additional cost
23 August 2022 Dear Professor KASIBHATTA Congratulations, we're delighted to inform you that you have been admitted as a Fellow of the Royal Society of Chemistry. As a Fellow you are entitled to use the designatory letters FRSC after your name. I am pleased to inform you that your name will be included in a list of recently admitted Fellows which will be published in The Times (London) newspaper in the near future and we will send you a complimentary copy when this occurs. Your referees have not been notified of the outcome of your application as we believe applicants prefer to do this themselves. The enclosed guide to your membership includes details of the benefits and services available to you as a Fellow (FRSC). These include: A personal copy of <i>Chemistry World</i> delivered each month Complementary access to the Royal Society of Chemistry Journals Archive, 1 free online journal of your choice and access to 25 additional article downloads including e-book chapters All specialist divisions and up to three interest groups at no additional cost
Dear Professor KASIBHATTA Congratulations, we're delighted to inform you that you have been admitted as a Fellow of the Royal Society of Chemistry. As a Fellow you are entitled to use the designatory letters FRSC after your name. I am pleased to inform you that your name will be included in a list of recently admitted Fellows which will be published in The Times (London) newspaper in the near future and we will send you a complimentary copy when this occurs. Your referees have not been notified of the outcome of your application as we believe applicants prefer to do this themselves. The enclosed guide to your membership includes details of the benefits and services available to you as a Fellow (FRSC). These include: A personal copy of <i>Chemistry World</i> delivered each month Complementary access to the Royal Society of Chemistry Journals Archive, 1 free online journal of your choice and access to 25 additional article downloads including e-book chapters All specialist divisions and up to three interest groups at no additional cost
Congratulations, we're delighted to inform you that you have been admitted as a Fellow of the Royal Society of Chemistry. As a Fellow you are entitled to use the designatory letters FRSC after your name. I am pleased to inform you that your name will be included in a list of recently admitted Fellows which will be published in The Times (London) newspaper in the near future and we will send you a complimentary copy when this occurs. Your referees have not been notified of the outcome of your application as we believe applicants prefer to do this themselves. The enclosed guide to your membership includes details of the benefits and services available to you as a Fellow (FRSC). These include: A personal copy of <i>Chemistry World</i> delivered each month Complementary access to the Royal Society of Chemistry Journals Archive, 1 free online journal of your choice and access to 25 additional article downloads including e-book chapters All specialist divisions and up to three interest groups at no additional cost
you are entitled to use the designatory letters FKSC after your name. Fain please to more than please to more than please to more the near future and we will send you a complimentary copy when this occurs. Your referees have not been notified of the outcome of your application as we believe applicants prefer to do this themselves. The enclosed guide to your membership includes details of the benefits and services available to you as a Fellow (FRSC). These include: A personal copy of <i>Chemistry World</i> delivered each month Complementary access to the Royal Society of Chemistry Journals Archive, 1 free online journal of your choice and access to 25 additional article downloads including e-book chapters All specialist divisions and up to three interest groups at no additional cost
complimentary copy when this occurs. Your referees have not been notified of the outcome of your application as we believe applicants prefer to do this themselves. The enclosed guide to your membership includes details of the benefits and services available to you as a Fellow (FRSC). These include: A personal copy of <i>Chemistry World</i> delivered each month Complementary access to the Royal Society of Chemistry Journals Archive, 1 free online journal of your choice and access to 25 additional article downloads including e-book chapters All specialist divisions and up to three interest groups at no additional cost
The enclosed guide to your membership includes details of the benefits and services available to you as a Fellow (FRSC). These include: A personal copy of <i>Chemistry World</i> delivered each month Complementary access to the Royal Society of Chemistry Journals Archive, 1 free online journal of your choice and access to 25 additional article downloads including e-book chapters All specialist divisions and up to three interest groups at no additional cost
A personal copy of <i>Chemistry World</i> delivered each month Complementary access to the Royal Society of Chemistry Journals Archive, 1 free online journal of your choice and access to 25 additional article downloads including e-book chapters All specialist divisions and up to three interest groups at no additional cost
All specialist divisions and up to three interest groups at no additional cost
Professional recognition and development through your Royal Society of Chemistry designations Indigated one tracers sunnort focused on leadership and tailored to your needs
Access to specialist resources for yourself, your staff, students and peers Access to the Pay and Reward survey
If you wish to enquire about any of the benefits of services available to you please contact Hannah Ash at fellow@rsc.org
Details of all the services and benefits available to you as a Fellow (FRSC) can be found at our website go to rsc.li/frsc to find out more We recommend you bookmark and visit our website regularly to find out the latest member news, services and member-only resource
If you did not apply online and wish to create a login for our website, please visit our online Membership pages at
https://members.rsc.org and click on "Forgotten your password or don't have on yetr"
Thank you for supporting the Royal Society of Chemistry and I hope that we can continue to support you as a Fellow
Yours sincerely,
night
Hilary White Manager, Membership
Wanager, Weinbersnip
This communication (including any attachments) is intended for the use of the addressee only and may contain confidential, privileged or copyright material. It may not be relied up
This communication (including any attachments) is intended for the use of the addressee only and may contain confidential, privileged or copyright material. It may not be relied up disclosed to any other person without the consent of the Royal Society of Chemistry (RSC). If you have received it in error, please contact us immediately. Any advice given by the been carefully formulated but is necessarily based on the information available, and the RSC cannot be held responsible for accuracy or completeness. In this respect, the RSC or duty of care and shall not be liable for any resulting damage or loss. The RSC acknowledges that a disclaimer cannot restrict liability at law for personal injury or death arising throu finding of negligence.
VAT registration number GB342 1764 71 Registered charity number 207890

6.5.2 The institution reviews its teaching learning process, structures & method operations and learning outcomes at periodic intervals through IQAC set up as
.Narayanamma Principal Received Best principal Award fro agement.
TIRUMALA TIRUPATI DEVASTHANAMS, TIRUPATI









Total Saving Units = (4/2020 to 03/2021)-(4/2022 to 03/2023) = -1161517.65-888555Total Saving Units for the period 04/2020 to 03/2023-148190Saving-11336(After using LED Fixtures/BLDC Fans) Details of Power Saved12020-211038201262369UnitsAmount22021-2213585915126213203925025232022-231797752327569439168149481Total4194545102559759551065200**TirumALA TIRUPATI DEVASTHANAMS :: TIRUPATI ENERGY SAVING DETAILS IN SV ARTS COLLEGE, TIRUPATI ABSTRACT5.DescriptionEnergy Saving UnitsEnergy Saving Amount1234	No.         Units for the year 2020-21         Or the year 2021-22         Or the year 03/2021         for the year 03/2021         for the year 03/2021         for the year 03/2023         for the year 04/2020 to 03/2023         for the year 04/2020         for the year 0202-21         for the year 04/2020         for the year 0202-21         for the year 04/202         for the year 0202-21         for the year 02020	No.         Units for the year 2020-21         Units for the year 2021-22         Or the period 04/2020 to 03/2023         For the period 04/2020 to 03/2023         For the period 03/2023         Ks           1         2         3         4         5 (3-4)         6         7 (3-6)         8           1         4833         0         14853         16031         -1648         -           2         May         9317         14834         -5517         18595         -9278           3         June         8911         11121         -2210         19140         -10229           4         July         4000         11679         26932         -18692         -           5         August         4657         12042         -7375         26693         -22026           6         September         10054         12232         -2178         14506         -4454           10         Janualy         9262         12682         -3420         15376         -6114           11         February         8644         13347         -4703         12314         -3670           12         March         10462         8470         1992         15450         -4988 <th>No.         Units for the year 2020-21         Units for the year 2021-22         On the year 04/2020 to 03/2023           1         2         3         4         5 (3-4)         6         7 (3-6)         8           1         April         14383         0         14863         16031         -1648           2         May         9317         14834         -5517         18595         -9278           3         June         6911         11121         -2210         19140         -116229           4         July         4000         11689         -7089         20145         -16145           5         August         4667         12042         -7375         26693         -22206           6         September         10054         12374         -13190         -16692         -           7         October         10024         14924         -4700         23414         -13190           10         Janualy         9262         12682         -3420         15376         -6144           10         Janualy         9262         12682         -3420         15376         -614           11         February         B644         13347</th> <th>No.         Units for the year         Units for the year         Or the yeriod 03/2021         Or the year         Or the year         Or the year         State           1         2         3         4         5(3-4)         6         7(3-6)         8           1         April         14383         0         14383         16031         -1648           2         May         9317         14834         -5517         18595         -9278           3         June         8911         11121         -210         19140         -100229           4         July         4000         11089         -7089         20145         -16145           5         August         4667         12042         -7375         26693         -22026           6         September         10001         13679         -11679         20592         -18692           7         October         10024         14924         -4700         23414         -13190           9         December         10054         12232         -2178         14508         -4454           10         Janualy         9262         12682         -3420         15376         -6114</th>	No.         Units for the year 2020-21         Units for the year 2021-22         On the year 04/2020 to 03/2023           1         2         3         4         5 (3-4)         6         7 (3-6)         8           1         April         14383         0         14863         16031         -1648           2         May         9317         14834         -5517         18595         -9278           3         June         6911         11121         -2210         19140         -116229           4         July         4000         11689         -7089         20145         -16145           5         August         4667         12042         -7375         26693         -22206           6         September         10054         12374         -13190         -16692         -           7         October         10024         14924         -4700         23414         -13190           10         Janualy         9262         12682         -3420         15376         -6144           10         Janualy         9262         12682         -3420         15376         -614           11         February         B644         13347	No.         Units for the year         Units for the year         Or the yeriod 03/2021         Or the year         Or the year         Or the year         State           1         2         3         4         5(3-4)         6         7(3-6)         8           1         April         14383         0         14383         16031         -1648           2         May         9317         14834         -5517         18595         -9278           3         June         8911         11121         -210         19140         -100229           4         July         4000         11089         -7089         20145         -16145           5         August         4667         12042         -7375         26693         -22026           6         September         10001         13679         -11679         20592         -18692           7         October         10024         14924         -4700         23414         -13190           9         December         10054         12232         -2178         14508         -4454           10         Janualy         9262         12682         -3420         15376         -6114				
1         April         14383         0         14383         16031         -1648           2         May         9317         14834         -5517         18595         -9278           3         June         8911         11121         -2210         19140         -10229           4         July         4000         11089         -7089         20145         -36145           5         August         4667         12042         -7375         26693         -22026           6         September         2000         13679         -11679         20692         -18692           7         October         10024         14924         -4700         23414         -13190           8         November         11896         11439         457         17613         -5717           9         December         10052         12282         -2178         14508         -4454           10         Janualy         9262         12682         -3420         15376         -6114           11         February         8644         13347         -4703         12314         -3670         -           12         March         103820	1         April         14383         0         14383         16031         -1648           2         May         9317         14834         -5517         18595         -9278           3         June         8911         11121         -2210         19140         -10229           4         July         4000         11089         -7089         20145         -16145           5         August         4667         12042         -7375         26693         -22026           6         September         2000         13679         -11679         20692         -18692           7         October         10024         14924         -4700         23414         -13190           8         November         10054         12232         -2178         14508         -4454           10         Janualy         9262         12682         -3420         15376         -6114           11         February         8644         13347         -4703         12314         -3670           12         March         10462         8470         1992         15450         -4988           Total         103820         135859         -32039 <th>1         April         14383         0         14383         16031         -1648           2         May         9317         14834         -5517         18595         -9278           3         June         8911         11121         -2210         19140         -10229           4         July         4000         11089         -7089         20145         -16145           5         August         4667         12042         -7375         26693         -22026           6         September         2000         13679         -11679         20692         -18692           7         October         10224         14924         -4700         23414         -13190           8         November         100954         12232         -2178         14508         -4454           10         Janualy         9262         12682         -3420         15376         -6114           11         February         8644         13347         -4703         12314         -3670           12         March         10462         8470         1992         15450         -4988           7         Total         103820         135859</th> <th>1         April         14383         0         14383         16031         -1648           2         May         9317         14834         -5517         18595         9278           3         June         8911         11121         -2210         19140         -10229           4         July         4000         11089         -7089         20145         -16145           5         August         4667         12042         -7375         26693         -22026           6         September         2000         13679         -11679         20692         -18692           7         October         10024         14924         -4700         23414         -13190           8         November         10054         12232         -2178         14508         -4454           10         Janualy         9262         12682         -3420         15376         -6114           11         February         8644         13347         -4703         12314         -3670           12         March         10462         8470         1992         151651         -55         -245098           Total         103820         135859<th>1       April       14383       0       14383       16031       -1648         2       May       9317       14834       -5517       18595       -9278         3       June       8911       11121       -2210       19140       -10229         4       July       4000       11089       -7089       20145       -16145         5       August       4667       12042       -7375       26693       -22026         6       September       2000       13679       -11679       20692       -18692         7       October       100224       14924       -4700       23414       -13190         8       November       11896       11439       457       17613       -5717         9       December       10054       12232       -2178       14508       -4454         10       Janualy       9262       12682       -3420       15376       -6114         11       February       8644       13347       -4703       12314       -3670         12       March       10462       8470       1992       15450       -4988         Total       103820       135859       &lt;</th></th>	1         April         14383         0         14383         16031         -1648           2         May         9317         14834         -5517         18595         -9278           3         June         8911         11121         -2210         19140         -10229           4         July         4000         11089         -7089         20145         -16145           5         August         4667         12042         -7375         26693         -22026           6         September         2000         13679         -11679         20692         -18692           7         October         10224         14924         -4700         23414         -13190           8         November         100954         12232         -2178         14508         -4454           10         Janualy         9262         12682         -3420         15376         -6114           11         February         8644         13347         -4703         12314         -3670           12         March         10462         8470         1992         15450         -4988           7         Total         103820         135859	1         April         14383         0         14383         16031         -1648           2         May         9317         14834         -5517         18595         9278           3         June         8911         11121         -2210         19140         -10229           4         July         4000         11089         -7089         20145         -16145           5         August         4667         12042         -7375         26693         -22026           6         September         2000         13679         -11679         20692         -18692           7         October         10024         14924         -4700         23414         -13190           8         November         10054         12232         -2178         14508         -4454           10         Janualy         9262         12682         -3420         15376         -6114           11         February         8644         13347         -4703         12314         -3670           12         March         10462         8470         1992         151651         -55         -245098           Total         103820         135859 <th>1       April       14383       0       14383       16031       -1648         2       May       9317       14834       -5517       18595       -9278         3       June       8911       11121       -2210       19140       -10229         4       July       4000       11089       -7089       20145       -16145         5       August       4667       12042       -7375       26693       -22026         6       September       2000       13679       -11679       20692       -18692         7       October       100224       14924       -4700       23414       -13190         8       November       11896       11439       457       17613       -5717         9       December       10054       12232       -2178       14508       -4454         10       Janualy       9262       12682       -3420       15376       -6114         11       February       8644       13347       -4703       12314       -3670         12       March       10462       8470       1992       15450       -4988         Total       103820       135859       &lt;</th>	1       April       14383       0       14383       16031       -1648         2       May       9317       14834       -5517       18595       -9278         3       June       8911       11121       -2210       19140       -10229         4       July       4000       11089       -7089       20145       -16145         5       August       4667       12042       -7375       26693       -22026         6       September       2000       13679       -11679       20692       -18692         7       October       100224       14924       -4700       23414       -13190         8       November       11896       11439       457       17613       -5717         9       December       10054       12232       -2178       14508       -4454         10       Janualy       9262       12682       -3420       15376       -6114         11       February       8644       13347       -4703       12314       -3670         12       March       10462       8470       1992       15450       -4988         Total       103820       135859       <				
2         May         9317         14834         -5517         18595         -9278           3         June         8911         11121         -2210         19140         -10229           4         July         4000         11089         -7089         20145         -16145           5         August         4667         12042         -7375         26693         -22026           6         September         2000         13679         -11679         20692         -18692           7         October         10024         14924         -4700         23414         -13190           8         November         11896         11439         457         17613         -5717           9         December         10054         12232         -2178         14508         -4454           10         Janualy         9262         12682         -32430         15376         -6114           11         February         8644         13347         -4703         12314         -3670           12         March         103820         135859         -32039         7.65         -245098           Total         103820         135859         <	2         May         9317         14834         -5517         18595         -9278           3         June         8911         11121         -2210         19140         -10229           4         July         4000         11089         -7089         20145         -16145           5         August         4667         12042         -7375         26693         -22026           6         September         2000         13679         -11679         20692         -18692           7         October         10024         14924         -4700         23414         -13190           8         November         11896         11439         457         17613         -5717           9         December         10054         12232         -2178         14508         -4454           10         Janualy         9252         12682         -3420         15376         -6114           11         February         8644         13347         -4703         12314         -3670           12         March         1003820         135859         -32039         7.65         -245098           Total         103820 to 03/2021)-(4/2021 to 03/2023) =	2         May         9317         14834         -5517         18595         -9278           3         June         8911         11121         -2210         19140         -10229           4         July         4000         10089         -7089         20145         -16145           5         August         4667         12042         -7375         26693         -22026           6         September         2000         13679         -11679         20692         -18692           7         October         10224         14924         -4700         23414         -13190           8         November         11096         11232         -2178         14508         -4454           10         Janualy         9262         12682         -3420         15376         -6114           11         February         8644         13347         -4703         12314         -3670           12         March         10462         8470         1992         15450         -4988           Total         103820         135859         -32039         7.65         -245098           Total Saving Units         (4/2020 to 03/2021)-(4/2021 to 03/2023) <t< td=""><td>2         May         9317         14834         -5517         18595         -9278           3         June         8911         11121         -2210         19140         -10229           4         July         4000         11089         -7089         20145         -16145           5         August         4667         12042         -7375         26693         -22026           6         September         2000         13679         -11679         20692         -18692           7         October         10224         14924         -4700         23414         -13190           8         November         11896         11439         457         17613         -5717           9         December         10054         12232         -2178         14508         -4454           10         Janualy         9262         12682         -3420         15376         -6114           11         February         8544         13347         -4703         12314         -3670           12         March         10462         8470         1992         15450         -4988           Total         Saving Units = (4/2020 to 03/2021)-(4/2020 to 03/202</td><th>2       May       9317       14834       -5517       18595       -9278         3       June       8911       11121       -2210       19140       -10229         4       July       4000       11089       -7089       20145       -16145         5       August       4667       12042       -7375       26693       -22026         6       September       2000       13679       -11679       20692       -18692         7       October       10224       14924       -4700       23414       -13190         8       November       110954       12232       -2178       14508       -4454         10       Janualy       9262       12682       -3420       15376       -6114         11       February       8644       13347       -4703       12314       -3670         12       March       10462       8470       1992       15450       -4988         10       Jasualy       9262       1032020       135859       -32039       219971       -116151         12       March       10462       8470       1992       15450       -4988       -45454         Total</th></t<>	2         May         9317         14834         -5517         18595         -9278           3         June         8911         11121         -2210         19140         -10229           4         July         4000         11089         -7089         20145         -16145           5         August         4667         12042         -7375         26693         -22026           6         September         2000         13679         -11679         20692         -18692           7         October         10224         14924         -4700         23414         -13190           8         November         11896         11439         457         17613         -5717           9         December         10054         12232         -2178         14508         -4454           10         Janualy         9262         12682         -3420         15376         -6114           11         February         8544         13347         -4703         12314         -3670           12         March         10462         8470         1992         15450         -4988           Total         Saving Units = (4/2020 to 03/2021)-(4/2020 to 03/202	2       May       9317       14834       -5517       18595       -9278         3       June       8911       11121       -2210       19140       -10229         4       July       4000       11089       -7089       20145       -16145         5       August       4667       12042       -7375       26693       -22026         6       September       2000       13679       -11679       20692       -18692         7       October       10224       14924       -4700       23414       -13190         8       November       110954       12232       -2178       14508       -4454         10       Janualy       9262       12682       -3420       15376       -6114         11       February       8644       13347       -4703       12314       -3670         12       March       10462       8470       1992       15450       -4988         10       Jasualy       9262       1032020       135859       -32039       219971       -116151         12       March       10462       8470       1992       15450       -4988       -45454         Total				
3         June         8911         11121         -2210         19140         -10229           4         July         4000         11089         -7089         20145         -16145           5         August         4667         12042         -7375         26693         -22026           6         September         2000         13679         -11679         20692         -18692           7         October         10224         14924         -4700         23414         -13190           8         November         11896         11232         -2178         14508         -4454           10         Janualy         9262         12682         -3420         15376         -6114           11         February         8644         13347         -4703         12314         -3670           12         March         10452         8470         1992         15450         -4988           Total         103820         135859         -32039         219971         -116151           12         March         10462         8470         1992         15450         -34809           Total         103820         135859         -32039	3         June         8911         11121         -2210         19140         -10229           4         July         4000         11089         -7089         20145         -16145           5         August         4667         12042         -7375         26693         -22026           6         September         2000         13679         -11679         20692         -18692           7         October         10224         14924         -4700         23414         -13190           8         November         11896         11439         457         17613         -5717           9         December         10054         12232         -2178         14508         -4454           10         Janualy         9262         12682         -3420         15376         -6114           11         February         8644         13347         -4703         12314         -3670           12         March         10462         8470         1992         15450         -4988           Total         103820         135859         -32039         21971         -116151         ////////////////////////////////////	3         June         8911         11121         -2210         19140         -10229           4         July         4000         11089         -7089         20145         -16145           5         August         4667         12042         -7375         26693         -22026           6         September         2000         13679         -11679         20692         -18692           7         October         10224         14924         -4700         23414         -13190           8         November         10024         1432         -2178         14508         -6114           10         Janualy         9262         12682         -3420         15376         -6114           11         February         8644         13347         -4703         12314         -3670           12         March         10462         8470         1992         15450         -49988           Total         103820         135859         -32039         2.65         -245098           Total Saving Units = (4/2020 to 03/2021)-(4/2021 to 03/2023) =         -116151         7.65         -888555           Total Saving Units = (4/2020 to 03/2021)-104/2020 to 03/2023         -148190	3         June         8911         11121         -2210         19140         -10229           4         July         4000         11089         -7089         20145         -16145           5         August         4667         12042         -7375         26693         -22026           6         September         2000         13679         -11679         20692         -18692           7         October         10224         14924         -4700         23414         -13190           8         November         11096         11439         457         17613         -5717           9         December         10054         12232         -2178         14508         -4454           10         Janualy         9262         12682         -3420         15376         -6114           11         February         8644         13347         -4703         12314         -3670           122         March         100320         135859         -32039         7.65         -245098           Total         1003201         1032021         -037023         -16151         7.65         -888555           Total Saving Units         (4/2020 to 03/202	3         June         8911         11121         -2210         19140         -10229           4         July         4000         11089         -7089         20145         -16145           5         August         4667         12042         -7375         26693         -22026           6         September         2000         13679         -11679         20692         -18692           7         October         10224         14924         -4700         23414         -13190           8         November         11896         11439         457         17613         -5717           9         December         10054         12232         -2178         14508         -4454           10         Janualy         9262         12682         -3420         15376         -6114           11         February         8644         13347         -4703         12314         -3670           12         March         10462         8470         1992         15450         -4988           Total         103820         135859         -32039         7.65         -245098           Total Saving Units = (4/2020 to 03/2021)-(4/2021 to 03/2023) =         -116151				
4         July         4000         11089         -7089         20145         -16145           5         August         4667         12042         -7335         26693         -22026           6         September         2000         13679         -11679         20692         -18692           7         October         10224         14924         -4700         23414         -13190           8         November         11896         11439         457         17613         -5717           9         December         10054         12222         -2178         14508         -4454           10         Janualy         9262         12682         -3420         15376         -6114           11         February         8644         13347         -4703         12314         -3670           12         March         104820         135859         -32039         7.65         -245098           Total         103820         135859         -32039         7.65         -245098           Total Saving Units = (4/2020 to 03/2021)-(4/2021 to 03/2023) =         -116151         7.65         -888555           Total Saving Units         (Arguet Jasese)         1262369	4         July         4000         11089         -7089         20145         -16145           5         August         4667         12042         -7335         26693         -22026           6         September         2000         13679         -11679         20692         -18692         -           7         October         10224         14924         -4700         23414         -13190         -           8         November         11896         11439         457         17613         -5717           9         December         10054         12232         -2178         14508         -4454           10         Janualy         9262         12682         -3420         15376         -6114           11         February         8644         13347         -4703         12314         -3670           12         March         10452         8470         1992         15450         -4988           12         March         10452         8470         1992         15450         -4988           14         103820         135859         -32039         7.65         -245098           Total Saving Units (4/2020 to 03/2021)-(4/2022 to 03	4         July         4000         11089         -7089         20145         -16145           5         August         4667         12042         -7375         26693         -22026           6         September         2000         13679         -11679         20692         -18692           7         October         10224         14924         -4700         23414         -13190           8         November         11896         11439         457         17613         -5717           9         December         10054         12232         -2178         14508         -4454           10         Janualy         9262         12682         -3420         15376         -6114           11         February         8644         13347         -4703         12314         -3670           12         March         10462         8470         1992         15450         -4988           Total         103820         135859         -32039         219971         -116151           August         (4/2020 to 03/2021)-(4/2021 to 03/2023) =         -116151         7.65         -245098           Total Saving Units of the period 04/2020 to 03/2023         -148190	4         July         4000         11089         -7089         20145         -16145           5         August         4667         12042         -7375         26693         -22026           6         September         2000         13679         -11679         20692         -18692           7         October         10224         14924         -4700         23414         -13190           8         November         11896         11439         457         17613         -5717           9         December         10054         12232         -2178         14508         -4454           10         Janualy         9262         12682         -3420         15376         -6114           11         February         8644         13347         -4703         1234         -3670           12         March         10462         8470         1992         15450         -4988           10         Janualy         9262         135859         -32039         219971         -116151           14         March         10462         8470         1992         15450         -49588           Total         Saving Units         (4/2020 to 0	4       July       4000       11089       -7089       20145       -16145         5       August       4667       12042       -7375       26693       -22026         6       September       2000       13679       -11679       20692       -18692         7       October       10024       14924       -4700       23414       -13190         8       November       11896       11439       457       17613       -5717         9       December       10054       12232       -2178       14508       -4454         10       Janualy       9262       12682       -3420       15376       -6114         11       February       8644       13347       -4703       1214       -3670         12       March       100462       8470       1992       15450       -4988         12       March       103820       135859       -32039       219971       -116151         14       103820       135859       -32039       7.65       -245098         Total       Saving Units = (4/2020 to 03/2021)-(4/2021 to 03/2023) =       -116151       7.65       -888555         Total       Saving       11333				
6         September         2000         13679         -11679         20692         -18692           7         October         10224         14924         -4700         23414         -13190           8         November         11896         11439         457         17613         -5717           9         December         10054         12232         -2178         14508         -4454           10         Janualy         9262         12682         -3420         15376         -6114           11         February         8644         13347         -4703         12314         -3670           12         March         10462         8470         1992         15450         -4988           12         March         104820         135859         -32039         219971         -116151           14         IO3820         135859         -32039         7.65         -245098           fotal Saving Units = (4/2020 to 03/2021)-(4/2021 to 03/2023) =         -116151         7.65         -888555           Total Saving Units for the period 04/2020 to 03/2023         -148190         Saving         -11336           1         2020-21         103820         1262369         Units <td>6         September         2000         13679         -11679         20692         -18692           7         October         10224         14924         -4700         23414         -13190           8         November         11896         11439         457         17613         -5717           9         December         10054         12232         -2178         14508         -4454           10         Janualy         9262         12682         -3420         15376         -6114           11         February         8644         13347         -4703         12314         -3670           12         March         10462         8470         1992         15450         -4988           Total         103820         135859         -32039         219971         -116151           March         10462         8470         1992         -32039         7.65         -245098           Total         103820         135859         -32039         7.65         -245098           Total Saving Units of the period 04/2020 to 03/2023         -148190         Saving         -113369           (After using LED Fixtures/BLDC Fans) Details of Power Saved         1         2</td> <td>6         September         2000         13679         -11679         20692         -18692           7         October         10224         14924         -4700         23414         -13190           8         November         11896         11439         457         17613         -5717           9         December         10054         12232         -2178         14508         -4454           10         Janualy         9262         12682         -3420         15376         -6114           11         February         8644         13347         -4703         12314         -3670           12         March         10462         8470         1992         15450         -4988           Total         103820         135859         -32039         210971         -116151           10         March         103820         135859         -32039         7.65         -245098           Total Saving Units = (4/2020 to 03/2021)-(4/2021 to 03/2023) =         -116151         7.65         -888555           Total Saving Units for the period 04/2020 to 03/2023         -148190         Saving         -113365           (After using LED Fixtures/BLDC Fans) Details of Power saved         1         2</td> <td>6         September         2000         13679         -11679         20692         -18692           7         October         10024         14924         -4700         23414         -13190           8         November         11896         11439         457         17613         -5717           9         December         10054         12232         -2178         14508         -4434           10         Janualy         9262         12682         -3420         15376         -6114           11         February         8644         13347         -4703         12314         -3670           12         March         10462         8470         1992         15450         -4988           Total         103820         135859         -32039         219971         -116151           Total Saving Units = (4/2020 to 03/2021)-(4/2021 to 03/2022) =         -32039         7.65         -245098           Total Saving Units for the period 04/2020 to 03/2023         -116151         7.65         -888555           Total Saving Units for the period 04/2020 to 03/2023         -148190         Saving         -113365           1         2020-21         103820         1262369         Units         Am</td> <th>6         September         2000         13679         -11679         20692         -18692           7         October         10224         14924         -4700         23414         -13190           8         November         11896         11439         457         17613         -5717           9         December         10054         12232         -2178         14508         -4454           10         Janualy         9262         12682         -3420         15376         -6114           11         February         8644         13347         -4703         12314         -3670           12         March         10462         8470         1992         15450         -4988           Total         103820         135859         -32039         219971         -116151           March         10462         8470         1992         15450         -4988           Total         103820         135859         -32039         7.65         -245098           Total Saving Units = (4/2020 to 03/2021)-(4/2021 to 03/2023) =         -116151         7.65         -888555           Total Saving Units for the period 04/2020 to 03/2023         -148190         Saving</th>	6         September         2000         13679         -11679         20692         -18692           7         October         10224         14924         -4700         23414         -13190           8         November         11896         11439         457         17613         -5717           9         December         10054         12232         -2178         14508         -4454           10         Janualy         9262         12682         -3420         15376         -6114           11         February         8644         13347         -4703         12314         -3670           12         March         10462         8470         1992         15450         -4988           Total         103820         135859         -32039         219971         -116151           March         10462         8470         1992         -32039         7.65         -245098           Total         103820         135859         -32039         7.65         -245098           Total Saving Units of the period 04/2020 to 03/2023         -148190         Saving         -113369           (After using LED Fixtures/BLDC Fans) Details of Power Saved         1         2	6         September         2000         13679         -11679         20692         -18692           7         October         10224         14924         -4700         23414         -13190           8         November         11896         11439         457         17613         -5717           9         December         10054         12232         -2178         14508         -4454           10         Janualy         9262         12682         -3420         15376         -6114           11         February         8644         13347         -4703         12314         -3670           12         March         10462         8470         1992         15450         -4988           Total         103820         135859         -32039         210971         -116151           10         March         103820         135859         -32039         7.65         -245098           Total Saving Units = (4/2020 to 03/2021)-(4/2021 to 03/2023) =         -116151         7.65         -888555           Total Saving Units for the period 04/2020 to 03/2023         -148190         Saving         -113365           (After using LED Fixtures/BLDC Fans) Details of Power saved         1         2	6         September         2000         13679         -11679         20692         -18692           7         October         10024         14924         -4700         23414         -13190           8         November         11896         11439         457         17613         -5717           9         December         10054         12232         -2178         14508         -4434           10         Janualy         9262         12682         -3420         15376         -6114           11         February         8644         13347         -4703         12314         -3670           12         March         10462         8470         1992         15450         -4988           Total         103820         135859         -32039         219971         -116151           Total Saving Units = (4/2020 to 03/2021)-(4/2021 to 03/2022) =         -32039         7.65         -245098           Total Saving Units for the period 04/2020 to 03/2023         -116151         7.65         -888555           Total Saving Units for the period 04/2020 to 03/2023         -148190         Saving         -113365           1         2020-21         103820         1262369         Units         Am	6         September         2000         13679         -11679         20692         -18692           7         October         10224         14924         -4700         23414         -13190           8         November         11896         11439         457         17613         -5717           9         December         10054         12232         -2178         14508         -4454           10         Janualy         9262         12682         -3420         15376         -6114           11         February         8644         13347         -4703         12314         -3670           12         March         10462         8470         1992         15450         -4988           Total         103820         135859         -32039         219971         -116151           March         10462         8470         1992         15450         -4988           Total         103820         135859         -32039         7.65         -245098           Total Saving Units = (4/2020 to 03/2021)-(4/2021 to 03/2023) =         -116151         7.65         -888555           Total Saving Units for the period 04/2020 to 03/2023         -148190         Saving				
7         October         10224         14924         -4700         23414         -13190           8         November         11896         11439         457         17613         -5717           9         December         10054         12232         -2178         14508         -4454           10         Janualy         9262         12682         -3420         15376         -6114           11         February         8644         13347         -4703         12314         -3670           12         March         10462         8470         1992         15450         -4988           Total         103820         135859         -32039         219971         -116151           ABSTRACT           Units         Cost per unit         Amount           (In Rs.)           Total         103820         135809         -32039         7.65         -245098           Total Saving Units = (4/2020 to 03/2021)-(4/2020 to 03/2023) =         -116151         7.65         -888555           Total Saving Units for the period 04/2020 to 03/2023         -148190         Saving         -11336           (After using LEF Fixtures/BLDC Fans) Details of Power Saved <td< td=""><td>7         October         10224         14924         -4700         23414         -13190           8         November         11896         11439         457         17613         -5717           9         December         10054         12232         -2178         14508         -4454           10         Janualy         9252         12682         -3420         15376         -6114           11         February         8644         13347         -4703         12314         -3670           12         March         100462         8470         1992         15450         -4988           Total         103820         135859         -32039         219971         -116151           10         Janualy         920         15450         -4988         -455           Total         103820         135859         -32039         219971         -116151           10         Javing Units = (4/2020 to 03/2021)-(4/2021 to 03/2022) =         -32039         7.65         -245098           Total Saving Units = (4/2020 to 03/2021)-(4/2021 to 03/2023) =         -116151         7.65         -888555           Total Saving Units for the period 04/2020 to 03/2023         =         -148190         Saving&lt;</td><td>7         October         10224         14924         -4700         23414         -13190           8         November         11896         11439         457         17613         -5717           9         December         10054         12232         -2178         14506         -4454           10         Janualy         9262         12682         -3420         15376         -6114           11         February         8644         13347         -4703         12314         -3670           12         March         10462         8470         1992         15450         -4988           12         March         10462         8470         1992         15450         -4988           133820         135859         -32039         219971         -116151         ////////////////////////////////////</td><td>7         October         10224         14924         -4700         23414         -13190           8         November         11896         11439         457         17613         -5717           9         December         10054         12232         -2178         14508         -4454           10         Janualy         9262         12682         -3420         15376         -6114           11         February         8644         13347         -4703         12314         -3670           12         March         10462         8470         1992         15450         -4988           Total         103820         135859         -32039         219971         -116151           ABSTRACT           Units         Cost per unit         Amount           (In Rs.)           Total         10320 to 03/2021)-(4/2021 to 03/2023) =         -116151         7.65         -888555           Total         Saving Units for the period 04/2020 to 03/2023         -148190         Saving         -113365           (After using LED Fixtures/BLDC Fans) Details of Power Saved         Mmount         1         2020-21         103820         1262369         Units         Am</td><th>7         October         10224         14924         -4700         23414         -13190           8         November         11896         11439         457         17613         -5717           9         December         10054         12232         -2178         14508         -4454           10         Janualy         9262         12682         -3420         15376         -6114           11         February         8644         13347         -4703         12314         -3670           12         March         10462         8470         1992         15450         -4988           Total         103820         133859         -32039         219971         -116151           March           10462         8470         1992         15450         -4988           Total         103820         133859         -32039         219971         -116151           March         10462         8470         1992         -32039         7.65         -245098           Total Saving Units = (4/2020 to 03/2021)-(4/2021 to 03/2023         -         -116151         7.65         -888555           Total Saving Units for the period 04/2020 to 03/2023&lt;</th></td<>	7         October         10224         14924         -4700         23414         -13190           8         November         11896         11439         457         17613         -5717           9         December         10054         12232         -2178         14508         -4454           10         Janualy         9252         12682         -3420         15376         -6114           11         February         8644         13347         -4703         12314         -3670           12         March         100462         8470         1992         15450         -4988           Total         103820         135859         -32039         219971         -116151           10         Janualy         920         15450         -4988         -455           Total         103820         135859         -32039         219971         -116151           10         Javing Units = (4/2020 to 03/2021)-(4/2021 to 03/2022) =         -32039         7.65         -245098           Total Saving Units = (4/2020 to 03/2021)-(4/2021 to 03/2023) =         -116151         7.65         -888555           Total Saving Units for the period 04/2020 to 03/2023         =         -148190         Saving<	7         October         10224         14924         -4700         23414         -13190           8         November         11896         11439         457         17613         -5717           9         December         10054         12232         -2178         14506         -4454           10         Janualy         9262         12682         -3420         15376         -6114           11         February         8644         13347         -4703         12314         -3670           12         March         10462         8470         1992         15450         -4988           12         March         10462         8470         1992         15450         -4988           133820         135859         -32039         219971         -116151         ////////////////////////////////////	7         October         10224         14924         -4700         23414         -13190           8         November         11896         11439         457         17613         -5717           9         December         10054         12232         -2178         14508         -4454           10         Janualy         9262         12682         -3420         15376         -6114           11         February         8644         13347         -4703         12314         -3670           12         March         10462         8470         1992         15450         -4988           Total         103820         135859         -32039         219971         -116151           ABSTRACT           Units         Cost per unit         Amount           (In Rs.)           Total         10320 to 03/2021)-(4/2021 to 03/2023) =         -116151         7.65         -888555           Total         Saving Units for the period 04/2020 to 03/2023         -148190         Saving         -113365           (After using LED Fixtures/BLDC Fans) Details of Power Saved         Mmount         1         2020-21         103820         1262369         Units         Am	7         October         10224         14924         -4700         23414         -13190           8         November         11896         11439         457         17613         -5717           9         December         10054         12232         -2178         14508         -4454           10         Janualy         9262         12682         -3420         15376         -6114           11         February         8644         13347         -4703         12314         -3670           12         March         10462         8470         1992         15450         -4988           Total         103820         133859         -32039         219971         -116151           March           10462         8470         1992         15450         -4988           Total         103820         133859         -32039         219971         -116151           March         10462         8470         1992         -32039         7.65         -245098           Total Saving Units = (4/2020 to 03/2021)-(4/2021 to 03/2023         -         -116151         7.65         -888555           Total Saving Units for the period 04/2020 to 03/2023<				
8         November         11896         11439         450         17613         -5717           9         December         10054         12232         -2178         14508         -4454           10         Janualy         9262         12682         -3420         15376         -6114           10         Janualy         9262         12682         -3420         15376         -6114           11         February         8644         13347         -4703         12314         -3670           12         March         10462         8470         1992         15450         -4988           Total         103820         135859         -32039         219971         -116151           March         10462         8470         1992         -32039         7.65         -245098           Total         103820         135859         -32039         7.65         -245098           Total Saving Units = (4/2020 to 03/2021)-(4/2021 to 03/2023)         -116151         7.65         -888555           Total Saving Units for the period 04/2020 to 03/2023         -148190         Saving         -11336           (After using LED Fixtures/BLDC Fans) Details of Power Saved         1         2020-21	8         November         11896         11439         457         17613         -5717           9         December         10054         12232         -2178         14508         -4454           10         Janualy         9262         12682         -3420         15376         -6114           11         February         8544         13347         -4703         12314         -3670           12         March         10462         8470         1992         15450         -4988           Total         103820         135859         -32039         219971         -116151           ABSTRACT           Units         Cost per unit         Amount           (In Rs.)           Total         103820         135859         -32039         7.65         -245098           Total Saving Units (4/2020 to 03/2021)-(4/2021 to 03/2023) =         -116151         7.65         -888555           Total Saving Units for the period 04/2020 to 03/2023         -148190         Saving         -113369           (After using LED Fixtures/BLDC Fans) Details of Power Saved         1         2020-21         103820         1262369         Units         Amount	8         November         11896         11439         457         17613         -5717           9         December         10054         12232         -2178         14508         -4454           10         Janualy         9262         12682         -3420         15376         -6114           11         February         8644         13347         -4703         12314         -3670           12         March         10452         8470         1992         15450         -4988           Total         103820         133859         -32039         219971         -116151            March         10452         8470         1992         -32039         7.65         -245098           Total         103820         135859         -32039         7.65         -245098           Total Saving Units = (4/2020 to 03/2021)-(4/2021 to 03/2023) =         -116151         7.65         -888555           Total Saving Units for the period 04/2020 to 03/2023         -148190         Saving         -113365           (After using LED Fixtures/BLDC Fans) Details of Power Saved         -148190         Saving         -113365           1         2020-21         103820         1262369         0115	8         November         11896         11439         457         17613         -5717           9         December         10054         12232         -2178         14508         -4454           10         Janualy         9262         12682         -3420         15376         -6114           11         February         8644         13347         -4703         12314         -3670           12         March         10462         8470         1992         15450         -4988           Total         103820         135859         -32039         219971         -116151           March         10462         6470         1992         15450         -4988           Total         103820         135859         -32039         219971         -116151           Total Saving Units = (4/2020 to 03/2021)-(4/2021 to 03/2023) =         -116151         7.65         -888555           Total Saving Units for the period 04/2020 to 03/2023         -148190         Saving         -113365           (After using LED Fixtures/BLDC Fans) Details of Power Saved         1         2020-21         103820         1262369         Units         Amount           2         2021-22         135859	8         November         11896         11439         457         17613         -5717           9         December         10054         12232         -2178         14508         -4454           10         Janualy         9262         12682         -3420         15376         -6114           11         February         8644         13347         -4703         12314         -3670           12         March         10462         8470         1992         15450         -4998           Total         103820         135859         -32039         219971         -116151           ABSTRACT           Units         Cost per unit         Amount           (in Rs.)         Total         103820 to 03/2021)-(4/2021 to 03/2022) =         -32039         7.65         -245098           Total Saving Units = (4/2020 to 03/2021)-(4/2022 to 03/2023) =         -116151         7.65         -888555           Total Saving Units for the period 04/2020 to 03/2023         -148190         Saving -1133           (After using LED Fixtures/BLDC Fans) Details of Power Saved         -148190         Saving -1133           2         2021-22         135859         1512621         32039         2502522				
9         December         10054         12232         -2178         14508         -4454           10         Janualy         9262         12682         -3420         15376         -6114           11         February         8644         13347         -4703         12314         -3670           12         March         10462         8470         1992         15450         -4988           12         March         10462         8470         1992         15450         -4988           12         March         103820         133859         -32039         219971         -116151           Total         103820         133859         -32039         7.65         -245098           Total Saving Units = (4/2020 to 03/2021)-(4/2022 to 03/2023) =         -116151         7.65         -888555           Total Saving Units for the period 04/2020 to 03/2023         -148190         Saving         -11336           (After using LED Fixtures/BLDC Fans) Details of Power Saved         -148190         Saving         -11336           2         2020-21         103820         12621         32039         250252           3         2022-22         135859         1512621         32039         250252 </td <td>9         December         10054         12232         -2178         14508         -4454           10         Janualy         9262         12682         -3420         15376         -6114           11         February         8644         13347         -4703         12314         -3670           12         March         10462         8470         1992         15450         -4988           12         March         10462         8470         1992         15450         -4988           12         March         103820         135859         -32039         219971         -116151           10         Janualy         03/2021)-(4/2021 to 03/2022) =         -32039         7.65         -245098           Total Saving Units = (4/2020 to 03/2021)-(4/2021 to 03/2023) =         -116151         7.65         -888555           Total Saving Units for the period 04/2020 to 03/2023         -148190         Saving         -113369           (After using LED Fixtures/BLDC Fans) Details of Power Saved         1         2020-21         103820         1262369         Units         Amount           2         2021-22         135859         1512621         32039         250252         3           3         2022</td> <td>9         December         10054         12232         -2178         14508         -4454           10         Janualy         9262         12682         -3420         15376         -6114           11         February         8644         13347         -4703         12314         -3670           12         March         10462         8470         1992         15450         -4988           Total         103820         135859         -32039         219971         -116151           ABSTRACT           Units         Cost per unit         Amount           (in Rs.)         7.65         -245098           Total         103820         132022) =         -32039         7.65         -245098           Total Saving Units of the period 04/2020 to 03/2023) =         -116151         7.65         -888555           Total Saving LED Fixtures/BLDC Fans) Details of Power Saved         Saving         -113365           (After using LED Fixtures/BLDC Fans) Details of Power Saved         Manoun         22021-22         135859         1512621         32039         250252           3         2022-23         179775         2327569         43916         814948           Total</td> <td>9         December         10054         12232         -2178         14508         -4454           10         Janualy         9262         12682         -3420         15376         -6114           11         February         8644         13347         -4703         12376         -4988           12         March         10462         8470         1992         15450         -4988           Total         103820         135859         -32039         219971         -116151           ABSTRACT           Units         Cost per unit         Amount           (in Rs.)         Total         103820         135859         -32039         7.65         -245098           Total         40/2020 to 03/2021)-(4/2022 to 03/2023) =         -116151         7.65         -888555           Total Saving Units of the period 04/2020 to 03/2023         -148190         Saving         -113365           (After using LED Fixtures/BLDC Fans) Details of Power Saved         -148190         Saving         -113365           2020-21         103820         1262369         1316         814948           2020-221         103820         1262369         75955         1065200</td> <th>9         December         10054         12232         -2178         14508         -4454           10         Janualy         9262         12682         -3420         15376         -6114           11         February         8644         13347         -4703         12314         -3670           12         March         10462         8470         1992         15450         -4988           Total         103820         135859         -32039         219971         -116151           March           10462         8470         1992         15450         -4988           Total         103820         135859         -32039         219971         -116151           March         10462         8470         1992         15450         -4988           Total         103820         135859         -32039         219971         -116151         ////////////////////////////////////</th>	9         December         10054         12232         -2178         14508         -4454           10         Janualy         9262         12682         -3420         15376         -6114           11         February         8644         13347         -4703         12314         -3670           12         March         10462         8470         1992         15450         -4988           12         March         10462         8470         1992         15450         -4988           12         March         103820         135859         -32039         219971         -116151           10         Janualy         03/2021)-(4/2021 to 03/2022) =         -32039         7.65         -245098           Total Saving Units = (4/2020 to 03/2021)-(4/2021 to 03/2023) =         -116151         7.65         -888555           Total Saving Units for the period 04/2020 to 03/2023         -148190         Saving         -113369           (After using LED Fixtures/BLDC Fans) Details of Power Saved         1         2020-21         103820         1262369         Units         Amount           2         2021-22         135859         1512621         32039         250252         3           3         2022	9         December         10054         12232         -2178         14508         -4454           10         Janualy         9262         12682         -3420         15376         -6114           11         February         8644         13347         -4703         12314         -3670           12         March         10462         8470         1992         15450         -4988           Total         103820         135859         -32039         219971         -116151           ABSTRACT           Units         Cost per unit         Amount           (in Rs.)         7.65         -245098           Total         103820         132022) =         -32039         7.65         -245098           Total Saving Units of the period 04/2020 to 03/2023) =         -116151         7.65         -888555           Total Saving LED Fixtures/BLDC Fans) Details of Power Saved         Saving         -113365           (After using LED Fixtures/BLDC Fans) Details of Power Saved         Manoun         22021-22         135859         1512621         32039         250252           3         2022-23         179775         2327569         43916         814948           Total	9         December         10054         12232         -2178         14508         -4454           10         Janualy         9262         12682         -3420         15376         -6114           11         February         8644         13347         -4703         12376         -4988           12         March         10462         8470         1992         15450         -4988           Total         103820         135859         -32039         219971         -116151           ABSTRACT           Units         Cost per unit         Amount           (in Rs.)         Total         103820         135859         -32039         7.65         -245098           Total         40/2020 to 03/2021)-(4/2022 to 03/2023) =         -116151         7.65         -888555           Total Saving Units of the period 04/2020 to 03/2023         -148190         Saving         -113365           (After using LED Fixtures/BLDC Fans) Details of Power Saved         -148190         Saving         -113365           2020-21         103820         1262369         1316         814948           2020-221         103820         1262369         75955         1065200	9         December         10054         12232         -2178         14508         -4454           10         Janualy         9262         12682         -3420         15376         -6114           11         February         8644         13347         -4703         12314         -3670           12         March         10462         8470         1992         15450         -4988           Total         103820         135859         -32039         219971         -116151           March           10462         8470         1992         15450         -4988           Total         103820         135859         -32039         219971         -116151           March         10462         8470         1992         15450         -4988           Total         103820         135859         -32039         219971         -116151         ////////////////////////////////////				
10         Janualy         9262         12682         -3420         15376         -6114           11         February         8644         13347         -4703         12314         -3670           12         March         10462         8470         1992         15450         -4988           Total         103820         135859         -32039         219971         -116151           ABSTRACT           Units         Cost per unit         Amount (in Rs.)           Total         103820         135859         -32039         7.65         -245098           Total         103820         1032021)-(4/2021 to 03/2022) =         -32039         7.65         -245098           Total Saving Units = (4/2020 to 03/2021)-(4/2022 to 03/2023) =         -116151         7.65         -888555           Total Saving Units for the period 04/2020 to 03/2023         -148190         Saving         -11336           Amount         Power saved           1         2020-21         103820         1262369         Units         Amount           2         2021-22         135859         1512621         32039         250252           3         2022-	10         Janualy         9262         12682         -3420         15376         -6114           11         February         8644         13347         -4703         12314         -3670           12         March         10462         8470         1992         15450         -4988           Total         103820         135859         -32039         219971         -116151           ABSTRACT           Units         Cost per unit         Amount (in Rs.)           Total         103820         103/2022) =         -32039         7.65         -245098           Total Saving Units = (4/2020 to 03/2021)-(4/2021 to 03/2023) =         -116151         7.65         -888555           Total Saving Units for the period 04/2020 to 03/2023         -148190         Saving         -113369           (After using LED Fixtures/BLDC Fans) Details of Power Saved           1         2020-21         103820         1262369         Units         Amount           2         2021-22         135859         1512621         32039         250252           3         2022-23         179775         2327569         43916         814948           Total         419454         5102559	10         Janualy         9262         12682         -3420         15376         -6114           11         February         8644         13347         -4703         12314         -3670           12         March         100462         8470         1992         15450         -4988           Total         103820         135859         -32039         219971         -116151           March         100462         8470         1992         15450         -4988           Total         103820         135859         -32039         219971         -116151           Units         Cost per unit         Amount (In Rs.)           Total         Saving Units = (4/2020 to 03/2021)-(4/2021 to 03/2023) =         -116151         7.65         -888555           Total         Saving Units for the period 04/2020 to 03/2023         -148190         Saving         -113365           (After using LED Fixtures/BLOC Fans) Details of Power saved         1         2020-21         103820         1262369         Units         Amount           2         2021-22         135859         1512621         32039         250252           3         2022-23         179775         2327569         43916 <td< td=""><td>10         Janualy         9262         12682         -3420         15376         -6114           11         February         8644         13347         -4703         12314         -3670           12         March         10462         8470         1992         15450         -4988           12         March         10462         8470         1992         15450         -4988           Total         103820         135859         -32039         219971         -116151           March         10462         03/2021)-(4/2021 to 03/2022) =         -32039         7.65         -245098           Total         Saving Units = (4/2020 to 03/2021)-(4/2022 to 03/2023) =         -116151         7.65         -888555           Total Saving Units or the period 04/2020 to 03/2023         -148190         Saving         -113365           (After using LED Fixtures/BLDC Fans) Details of Power Saved         -148190         Saving         -113365           1         2020-21         103820         1262369         Units         Amount           2         2021-22         135859         1512621         32039         250252           3         2022-23         17975         2327569         43916         8149</td><th>Initial         Initial         <t< th=""></t<></th></td<>	10         Janualy         9262         12682         -3420         15376         -6114           11         February         8644         13347         -4703         12314         -3670           12         March         10462         8470         1992         15450         -4988           12         March         10462         8470         1992         15450         -4988           Total         103820         135859         -32039         219971         -116151           March         10462         03/2021)-(4/2021 to 03/2022) =         -32039         7.65         -245098           Total         Saving Units = (4/2020 to 03/2021)-(4/2022 to 03/2023) =         -116151         7.65         -888555           Total Saving Units or the period 04/2020 to 03/2023         -148190         Saving         -113365           (After using LED Fixtures/BLDC Fans) Details of Power Saved         -148190         Saving         -113365           1         2020-21         103820         1262369         Units         Amount           2         2021-22         135859         1512621         32039         250252           3         2022-23         17975         2327569         43916         8149	Initial         Initial <t< th=""></t<>				
11         February         8644         13347         -4703         12314         -3670           12         March         10462         8470         1992         15450         -4988           Total         103820         135859         -32039         219971         -116151           ABSTRACT           Units         Cost per unit         Amount (in Rs.)           Total         103820         135859         -32039         219971         -116151           ABSTRACT           Units         Cost per unit         Amount (in Rs.)           Total         103820         135859         -32039         7.65         -245098           Total Saving Units = (4/2020 to 03/2021)-(4/2022 to 03/2023) =         -116151         7.65         -888555           Total Saving Units for the period 04/2020 to 03/2023         -148190         Saving         -11336           Amount Power Saved           1         2020-21         103820         12621         32039         250252           3         2022-23         179775         2327569         43916         814948           Total         Aligastra	11         February         8644         13347         -4703         12314         -3670           12         March         10462         8470         1992         15450         -4988           Total         103820         133859         -32039         219971         -116151           ABSTRACT           Units         Cost per unit         Amount (in Rs.)           Total         103820         103820         103/2022) =         -32039         7.65         -245098           Total         4/2020 to 03/2021)-(4/2022 to 03/2023) =         -116151         7.65         -888555           Total Saving Units = (4/2020 to 03/2021)-(4/2022 to 03/2023) =         -148190         Saving         -113369           (After using LED Fixtures/BLDC Fans) Details of Power Saved           1         2020-21         103820         1262369         Units         Amoun           2         2021-22         135859         1512621         32039         250252           3         2022-23         179775         2327569         43916         814948           Total         419454         5102559         75955         1065200	11         February         8644         13347         -4703         12314         -3670           12         March         10462         8470         1992         15450         -4988           Total         103820         135859         -32039         219971         -116151           ABSTRACT           Units         Cost per unit Amount (In Rs.)           Total         103820         135859         -32039         219971         -116151           ABSTRACT           Units         Cost per unit Amount (In Rs.)           Total Saving Units = (4/2020 to 03/2021)-(4/2022 to 03/2023) =         -116151         7.65         -245098           Total Saving Units for the period 04/2020 to 03/2023         -116151         7.65         -888555           Total Saving LED Fixtures/BLDC Fans) Details of Power Saved           1         2020-21         103820         1262369         Units         Amount           1         2020-21         103820         1262369         Units         Amount           2         2021-22         135859         1512621         32039         250252            419454         5102	11         February         8644         13347         -4703         12314         -3670           12         March         10462         8470         1992         15450         -4988           Total         103820         135859         -32039         219971         -116151           ABSTRACT           Units         Cost per unit         Amount           (in Rs.)         7.65         -245098         -245098           Total Saving Units = (4/2020 to 03/2021)-(4/2021 to 03/2023) =         -116151         7.65         -888555           Total Saving Units for the period 04/2020 to 03/2023         -148190         Saving -113365         (After using LED Fixtures/BLDC Fans) Details of Power Saved           1         2020-21         103820         1262369         Units         Amount           2         2021-22         135859         1512621         32039         250252           3         2022-23         179775         2327569         43916         814948           1         2          3         4           Average Energy Saving DETAILS IN SV ARTS COLLEGE, TIRUPATI ABSTRACT           5         Description         Energy Saving Amount         Amount	11         February         8644         13347         -4703         12314         -3670           12         March         10462         8470         1992         15450         -4988           Total         103820         135859         -32039         219971         -116151           ABSTRACT           Units         Cost per unit         Amount (in Rs.)           Total         Saving Units = (4/2020 to 03/2021)-(4/2021 to 03/2022) =         -32039         7.65         -245098           Total         Saving Units = (4/2020 to 03/2021)-(4/2022 to 03/2023) =         -116151         7.65         -888555           Total         Saving Units for the period 04/2020 to 03/2023         -148190         Saving         -1133           (After using LED Fixtures/BLDC Fans) Details of Power Saved           1         2020-21         103820         1262369         Units         Amount           2         2021-22         135859         1512621         32039         250252           3         2022-23         179775         2327569         43916         814948           Total         419454         5102559         75955         1065200				
12         March         10462         8470         1992         15450         -4988           Total         103820         135859         -32039         219971         -116151           ABSTRACT           Units         Cost per unit         Amount (in Rs.)           Total         Units         Cost per unit Amount (in Rs.)           Total         Cost per unit Amount (in Rs.)           Total Saving Units = (4/2020 to 03/2021)-(4/2021 to 03/2023) = -32039         7.65         -245098           Total Saving Units = (4/2020 to 03/2021)-(4/2022 to 03/2023) = -116151         7.65         -888555           Total Saving Units for the period 04/2020 to 03/2023 -148190         Saving -11336           Units         Amount         Power saved           1         2020-21         103820         1262359         Units         Amount           Units         Amount         Power saved           1         2020-21         103820         1262359         75955         1065200           Total         419454         5102559         75955         1065200           Units <th <="" colspan="4" td=""><td>12         March         10462         8470         1992         15450         -4988           Total         103820         135859         -32039         219971         -116151           ABSTRACT           Units         Cost per unit Amount (in Rs.)           Total         103820         135859         -32039         219971         -116151           March         Units         Cost per unit Amount (in Rs.)           Total Saving Units = (4/2020 to 03/2021)-(4/2021 to 03/2022) = -32039         7.65         -245098           Total Saving Units of the period 04/2020 to 03/2023         -116151         7.65         -888555           Total Saving Units for the period 04/2020 to 03/2023         -148190         Saving -113369           (After using LED Fixtures/BLDC Fans) Details of Power Saved         Mmount         Power saved         Amount         Power saved           1         2020-21         103820         1262369         Units         Amount           2         2021-22         135859         1512621         32039         250252           Total 419454</td><td>12         March         10462         8470         1992         15450         -4988           Total         103820         135859         -32039         219971         -116151           ABSTRACT           Units         Cost per unit         Amount (In Rs.)           Total         Units         Cost per unit         Amount (In Rs.)           Total Saving Units = (4/2020 to 03/2021)-(4/2022 to 03/2023) =         -116151         7.65         -245098           Total Saving Units for the period 04/2020 to 03/2023) =         -116151         7.65         -245098           Total Saving Units for the period 04/2020 to 03/2023         -116151         7.65         -888555           Total Saving Units for the period 04/2020 to 03/2023         -118190         Saving -113365           (After using LED Fixtures/BLDC Fans) Details of Power Saved           1         2020-21         103820         1262369         Units         Amount           Total 419454         5102559         75955         1065200           TIRUMALA TIRUPATI DEVASTHANAMS :: TIRUPATI ABSTRACT         Saving Mamount</td><td>12         March         10462         8470         1992         15450         -4988           Total         103820         135859         -32039         219971         -116151           ABSTRACT           Units         Cost per unit         Amount (in Rs.)           Total         4/2020 to 03/2021)-(4/2021 to 03/2022) =         -32039         7.65         -245098           Total Saving Units = (4/2020 to 03/2021)-(4/2022 to 03/2023) =         -116151         7.65         -888555           Total Saving Units for the period 04/2020 to 03/2023         -148190         Saving         -113365           (After using LED Fixtures/BLDC Fans) Details of Power Saved         Power saved         Amount         Amount         Amount         Amount         -113365           1         2020-21         103820         1262369         Units         Amount         Amount           2         2021-22         135859         1512621         32039         250252         3         2022-23         179775         2327569         43916         814948           Total         419454         5102559         75955         1065200         Amount           2         3         4         4         4         4</td><th>12       March       10462       8470       1992       15450       -4988         Total       103820       135859       -32039       219971       -116151         ABSTRACT         Units       Cost per unit       Amount (in Rs.)         Total Saving Units = (4/2020 to 03/2021)-(4/2021 to 03/2022) =       -32039       7.65       -245098         Total Saving Units = (4/2020 to 03/2021)-(4/2022 to 03/2023) =       -116151       7.65       -888555         Total Saving Units for the period 04/2020 to 03/2023       -148190       Saving       -1133         (After using LED Fixtures/BLDC Fans) Details of Power Saved         1       2020-21       103820       1262369       Units       Amoun         2       2021-22       135859       1512621       32039       250252         3       2022-23       179775       2327569       43916       814948         1       419454       5102559       75955       1065200</th></th>	<td>12         March         10462         8470         1992         15450         -4988           Total         103820         135859         -32039         219971         -116151           ABSTRACT           Units         Cost per unit Amount (in Rs.)           Total         103820         135859         -32039         219971         -116151           March         Units         Cost per unit Amount (in Rs.)           Total Saving Units = (4/2020 to 03/2021)-(4/2021 to 03/2022) = -32039         7.65         -245098           Total Saving Units of the period 04/2020 to 03/2023         -116151         7.65         -888555           Total Saving Units for the period 04/2020 to 03/2023         -148190         Saving -113369           (After using LED Fixtures/BLDC Fans) Details of Power Saved         Mmount         Power saved         Amount         Power saved           1         2020-21         103820         1262369         Units         Amount           2         2021-22         135859         1512621         32039         250252           Total 419454</td> <td>12         March         10462         8470         1992         15450         -4988           Total         103820         135859         -32039         219971         -116151           ABSTRACT           Units         Cost per unit         Amount (In Rs.)           Total         Units         Cost per unit         Amount (In Rs.)           Total Saving Units = (4/2020 to 03/2021)-(4/2022 to 03/2023) =         -116151         7.65         -245098           Total Saving Units for the period 04/2020 to 03/2023) =         -116151         7.65         -245098           Total Saving Units for the period 04/2020 to 03/2023         -116151         7.65         -888555           Total Saving Units for the period 04/2020 to 03/2023         -118190         Saving -113365           (After using LED Fixtures/BLDC Fans) Details of Power Saved           1         2020-21         103820         1262369         Units         Amount           Total 419454         5102559         75955         1065200           TIRUMALA TIRUPATI DEVASTHANAMS :: TIRUPATI ABSTRACT         Saving Mamount</td> <td>12         March         10462         8470         1992         15450         -4988           Total         103820         135859         -32039         219971         -116151           ABSTRACT           Units         Cost per unit         Amount (in Rs.)           Total         4/2020 to 03/2021)-(4/2021 to 03/2022) =         -32039         7.65         -245098           Total Saving Units = (4/2020 to 03/2021)-(4/2022 to 03/2023) =         -116151         7.65         -888555           Total Saving Units for the period 04/2020 to 03/2023         -148190         Saving         -113365           (After using LED Fixtures/BLDC Fans) Details of Power Saved         Power saved         Amount         Amount         Amount         Amount         -113365           1         2020-21         103820         1262369         Units         Amount         Amount           2         2021-22         135859         1512621         32039         250252         3         2022-23         179775         2327569         43916         814948           Total         419454         5102559         75955         1065200         Amount           2         3         4         4         4         4</td> <th>12       March       10462       8470       1992       15450       -4988         Total       103820       135859       -32039       219971       -116151         ABSTRACT         Units       Cost per unit       Amount (in Rs.)         Total Saving Units = (4/2020 to 03/2021)-(4/2021 to 03/2022) =       -32039       7.65       -245098         Total Saving Units = (4/2020 to 03/2021)-(4/2022 to 03/2023) =       -116151       7.65       -888555         Total Saving Units for the period 04/2020 to 03/2023       -148190       Saving       -1133         (After using LED Fixtures/BLDC Fans) Details of Power Saved         1       2020-21       103820       1262369       Units       Amoun         2       2021-22       135859       1512621       32039       250252         3       2022-23       179775       2327569       43916       814948         1       419454       5102559       75955       1065200</th>				12         March         10462         8470         1992         15450         -4988           Total         103820         135859         -32039         219971         -116151           ABSTRACT           Units         Cost per unit Amount (in Rs.)           Total         103820         135859         -32039         219971         -116151           March         Units         Cost per unit Amount (in Rs.)           Total Saving Units = (4/2020 to 03/2021)-(4/2021 to 03/2022) = -32039         7.65         -245098           Total Saving Units of the period 04/2020 to 03/2023         -116151         7.65         -888555           Total Saving Units for the period 04/2020 to 03/2023         -148190         Saving -113369           (After using LED Fixtures/BLDC Fans) Details of Power Saved         Mmount         Power saved         Amount         Power saved           1         2020-21         103820         1262369         Units         Amount           2         2021-22         135859         1512621         32039         250252           Total 419454	12         March         10462         8470         1992         15450         -4988           Total         103820         135859         -32039         219971         -116151           ABSTRACT           Units         Cost per unit         Amount (In Rs.)           Total         Units         Cost per unit         Amount (In Rs.)           Total Saving Units = (4/2020 to 03/2021)-(4/2022 to 03/2023) =         -116151         7.65         -245098           Total Saving Units for the period 04/2020 to 03/2023) =         -116151         7.65         -245098           Total Saving Units for the period 04/2020 to 03/2023         -116151         7.65         -888555           Total Saving Units for the period 04/2020 to 03/2023         -118190         Saving -113365           (After using LED Fixtures/BLDC Fans) Details of Power Saved           1         2020-21         103820         1262369         Units         Amount           Total 419454         5102559         75955         1065200           TIRUMALA TIRUPATI DEVASTHANAMS :: TIRUPATI ABSTRACT         Saving Mamount	12         March         10462         8470         1992         15450         -4988           Total         103820         135859         -32039         219971         -116151           ABSTRACT           Units         Cost per unit         Amount (in Rs.)           Total         4/2020 to 03/2021)-(4/2021 to 03/2022) =         -32039         7.65         -245098           Total Saving Units = (4/2020 to 03/2021)-(4/2022 to 03/2023) =         -116151         7.65         -888555           Total Saving Units for the period 04/2020 to 03/2023         -148190         Saving         -113365           (After using LED Fixtures/BLDC Fans) Details of Power Saved         Power saved         Amount         Amount         Amount         Amount         -113365           1         2020-21         103820         1262369         Units         Amount         Amount           2         2021-22         135859         1512621         32039         250252         3         2022-23         179775         2327569         43916         814948           Total         419454         5102559         75955         1065200         Amount           2         3         4         4         4         4	12       March       10462       8470       1992       15450       -4988         Total       103820       135859       -32039       219971       -116151         ABSTRACT         Units       Cost per unit       Amount (in Rs.)         Total Saving Units = (4/2020 to 03/2021)-(4/2021 to 03/2022) =       -32039       7.65       -245098         Total Saving Units = (4/2020 to 03/2021)-(4/2022 to 03/2023) =       -116151       7.65       -888555         Total Saving Units for the period 04/2020 to 03/2023       -148190       Saving       -1133         (After using LED Fixtures/BLDC Fans) Details of Power Saved         1       2020-21       103820       1262369       Units       Amoun         2       2021-22       135859       1512621       32039       250252         3       2022-23       179775       2327569       43916       814948         1       419454       5102559       75955       1065200
Total         103820         135859         -32039         219971         -116151           ABSTRACT         Units         Cost per unit         Amount (in Rs.)           fotal Saving Units = (4/2020 to 03/2021)-(4/2021 to 03/2022) =         -32039         7.65         -245098           fotal Saving Units = (4/2020 to 03/2021)-(4/2022 to 03/2023) =         -116151         7.65         -888555           fotal Saving Units = (4/2020 to 03/2021)-(4/2022 to 03/2023) =         -116151         7.65         -888555           fotal Saving Units for the period 04/2020 to 03/2023         -148190         Saving         -11336           (After using LED Fixtures/BLDC Fans) Details of Power Saved	Total         103820         135859         -32039         219971         -116151           ABSTRACT           Units         Cost per unit         Amount (in Rs.)           Total Saving Units = (4/2020 to 03/2021)-(4/2021 to 03/2022) =         -32039         7.65         -245098           Total Saving Units = (4/2020 to 03/2021)-(4/2022 to 03/2023) =         -116151         7.65         -888555           Total Saving Units for the period 04/2020 to 03/2023         -148190         Saving         -113365           (After using LED Fixtures/BLDC Fans) Details of Power Saved           1         2020-21         103820         1262369         Units         Amoun           2         2021-22         135859         1512621         32039         250252           3         2022-23         179775         2327569         43916         814948           Total         419454         5102559         75955         1065200	Total         103820         135859         -32039         219971         -116151           ABSTRACT           Units         Cost per unit         Amount (in Rs.)           Total Saving Units = (4/2020 to 03/2021)-(4/2021 to 03/2022) =         -32039         7.65         -245098           Total Saving Units = (4/2020 to 03/2021)-(4/2022 to 03/2023) =         -116151         7.65         -888555           Total Saving Units for the period 04/2020 to 03/2023         -148190         Saving         -113365           (After using LED Fixtures/BLDC Fans) Details of Power Saved           1         2020-21         103820         1262369         Units         Amount           2         2021-22         135859         1512621         32039         250252           3         2022-23         179775         2327569         43916         814948           Total 419454         5102559         75955         1065200	Total         103820         135859         -32039         219971         -116151           ABSTRACT         Units         Cost per unit         Amount (in Rs.)           Total Saving Units = (4/2020 to 03/2021)-(4/2021 to 03/2022) =         -32039         7.65         -245098           Total Saving Units = (4/2020 to 03/2021)-(4/2022 to 03/2023) =         -116151         7.65         -888555           Total Saving Units for the period 04/2020 to 03/2023         -148190         Saving         -113365           (After using LED Fixtures/BLDC Fans) Details of Power Saved         -148190         Saving         -113365           2 2021-22         135859         1512621         32039         250252           3 2022-23         179775         2327569         43916         814948           Total         419454         5102559         75955         1065200	Total         103820         135859         -32039         219971         -116151           ABSTRACT           Units         Cost per unit         Amount (in Rs.)           Total Saving Units = (4/2020 to 03/2021)-(4/2021 to 03/2022) =32039         7.65         -245098           Total Saving Units = (4/2020 to 03/2021)-(4/2022 to 03/2023) =116151         7.65         -888555           Total Saving Units for the period 04/2020 to 03/2023         -116151         7.65         -888555           Total Saving LED Fixtures/BLDC Fans) Details of Power Saved           1         2020-21         103820         1262369         Units         Amount           2         2021-22         135859         1512621         32039         250252         3           3         2022-23         179775         2327569         43916         814948         5102559         75955         1065200				
ABSTRACT           Units         Cost per unit         Amount (in Rs.)           Total Saving Units = (4/2020 to 03/2021)-(4/2022 to 03/2022) =         -32039         7.65         -245098           Total Saving Units = (4/2020 to 03/2021)-(4/2022 to 03/2023) =         -116151         7.65         -888555           Total Saving Units for the period 04/2020 to 03/2023         -148190         Saving         -11336           (After using LED Fixtures/BLDC Fans) Details of Power Saved	ABSTRACT         Units       Cost per unit       Amount (in Rs.)         Total Saving Units = (4/2020 to 03/2021)-(4/2022 to 03/2023) = -32039       7.65       -245098         Total Saving Units = (4/2020 to 03/2021)-(4/2022 to 03/2023) = -116151       7.65       -888555         Total Saving Units for the period 04/2020 to 03/2023       -116151       7.65       -888555         Total Saving Units for the period 04/2020 to 03/2023       -116151       7.65       -888555         Ottal Saving Units for the period 04/2020 to 03/2023       -116151       7.65       -888555         Ottal Saving Units for the period 04/2020 to 03/2023       -148190       Saving -113369         Intervers/BLDC Fans) Details of Power Saved         1       2020-21       103820       11262132039       250252         ITRUMALA TIRUPATI DEVASTHANAMS :: TIRUPATI         Energy Saving DETAILS IN SV ARTS COLLEGE, TIRUPATI         ABSTRACT         Intervers/BLOC       Energy Saving Amount         I	ABSTRACT       Units       Cost per unit       Amount         Units       (4/2020 to 03/2021)-(4/2022 to 03/2023)       - 116151       7.65       -245098         Total Saving Units for the period 04/2020 to 03/2023       - 148190       Saving       - 113365         (After using LED Fixtures/BLDC Fans) Details of Power saved         1       2020-21       103820       126223       133655         Total       419454       5102559       75955       1065200         Total       1110111 <td>ABSTRACT       Units       Cost per unit       Amount (in Rs.)         Total Saving Units = (4/2020 to 03/2021)-(4/2022 to 03/2023) = -116151       7.65       -245098         Total Saving Units = (4/2020 to 03/2021)-(4/2022 to 03/2023) = -116151       7.65       -888555         Total Saving Units for the period 04/2020 to 03/2023       -148190       Saving       -113365         (After using LED Fixtures/BLDC Fans) Details of Power Saved         1       2020-21       103820       1262369       Units       Amount         2       2021-22       133859       1512621       32039       250252         3       2022-23       179775       2327569       43916       814948         Total       419454       5102559       75955       1065200         TRUMALA TIRUPATI DEVASTHANAMS :: TIRUPATI ABSTRACT         Solution       Energy Saving Units       Energy Saving Amount         Average Energy saving by using LED street light       43939 Units       336133         Average Energy saving by using LED Tube light fittings       75955 Units       581056</td> <th>ABSTRACT         Units         Cost per unit         Amount (in Rs.)           Total Saving Units = (4/2020 to 03/2021)-(4/2021 to 03/2022) =         -32039         7.65         -245098           Total Saving Units = (4/2020 to 03/2021)-(4/2022 to 03/2023) =         -116151         7.65         -888555           Total Saving Units for the period 04/2020 to 03/2023         -148190         Saving         -1133           (After using LED Fixtures/BLDC Fans) Details of Power Saved         Saving         -1133           1         2020-21         103820         1262369         Units         Amoun           2         2021-22         135859         1512621         32039         250252           3         2022-23         179775         2327569         43916         814948           Total         419454         5102559         75955         1065200</th>	ABSTRACT       Units       Cost per unit       Amount (in Rs.)         Total Saving Units = (4/2020 to 03/2021)-(4/2022 to 03/2023) = -116151       7.65       -245098         Total Saving Units = (4/2020 to 03/2021)-(4/2022 to 03/2023) = -116151       7.65       -888555         Total Saving Units for the period 04/2020 to 03/2023       -148190       Saving       -113365         (After using LED Fixtures/BLDC Fans) Details of Power Saved         1       2020-21       103820       1262369       Units       Amount         2       2021-22       133859       1512621       32039       250252         3       2022-23       179775       2327569       43916       814948         Total       419454       5102559       75955       1065200         TRUMALA TIRUPATI DEVASTHANAMS :: TIRUPATI ABSTRACT         Solution       Energy Saving Units       Energy Saving Amount         Average Energy saving by using LED street light       43939 Units       336133         Average Energy saving by using LED Tube light fittings       75955 Units       581056	ABSTRACT         Units         Cost per unit         Amount (in Rs.)           Total Saving Units = (4/2020 to 03/2021)-(4/2021 to 03/2022) =         -32039         7.65         -245098           Total Saving Units = (4/2020 to 03/2021)-(4/2022 to 03/2023) =         -116151         7.65         -888555           Total Saving Units for the period 04/2020 to 03/2023         -148190         Saving         -1133           (After using LED Fixtures/BLDC Fans) Details of Power Saved         Saving         -1133           1         2020-21         103820         1262369         Units         Amoun           2         2021-22         135859         1512621         32039         250252           3         2022-23         179775         2327569         43916         814948           Total         419454         5102559         75955         1065200				
Sevend Units = (4/2020 to 03/2021)-(4/2021 to 03/2022) =       -32039       7.65       -245098         Total Saving Units = (4/2020 to 03/2021)-(4/2022 to 03/2023) =       -116151       7.65       -888555         Total Saving Units for the period 04/2020 to 03/2023       -148190       Saving       -11336         (After using LED Fixtures/BLDC Fans) Details of Power Saved       -148190       Saving       -11336         2       2020-21       103820       1262369       Units       Amount         2       2021-22       135859       1512621       32039       250252         3       2022-23       179775       2327569       43916       814948         Total 419454       5102559       75955       1065200       -         Firstures/BLDC Fans Devant Sevent Saved Savent Sevent Savent Savent Sevent Savent Savent Sevent Savent Sevent Savent Sevent Savent Savent Savent Sevent Savent S	Total Saving Units = (4/2020 to 03/2021)-(4/2021 to 03/2022) =       -32039       7.65       -245098         Total Saving Units = (4/2020 to 03/2021)-(4/2022 to 03/2023) =       -116151       7.65       -888555         Total Saving Units for the period 04/2020 to 03/2023       -148190       Saving -113365         (After using LED Fixtures/BLDC Fans) Details of Power Saved       -148190       Saving -113365         2       2021-22       135859       1512621       32039       250252         3       2022-23       179775       2327569       43916       814948         Total 419454       5102559       75955       1065200       75955       1065200         S.       Description       Energy Saving Units       Energy Saving Amount       Amount       4         1       2       .       3       4       4	Total Saving Units = (4/2020 to 03/2021)-(4/2021 to 03/2022) =       -32039       7.65       -245098         Total Saving Units = (4/2020 to 03/2021)-(4/2022 to 03/2023) =       -116151       7.65       -888555         Total Saving Units for the period 04/2020 to 03/2023       -148190       Saving -113365         (After using LED Fixtures/BLDC Fans) Details of Power Saved       -148190       Saving -113365         (1 2020-21       103820       1262369       Units       Amount         2 2021-22       135859       1512621       32039       250252         3 2022-23       179775       2327569       43916       814948	<ul> <li>Total Saving Units = (4/2020 to 03/2021)-(4/2021 to 03/2022) = -32039</li> <li>-32039</li> <li>7.65</li> <li>-245098</li> </ul> Total Saving Units = (4/2020 to 03/2021)-(4/2022 to 03/2023) = -116151 <li>7.65</li> <li>-888555</li> <li>Total Saving Units for the period 04/2020 to 03/2023</li> <li>-148190</li> <li>Saving -113365</li> <li>(After using LED Fixtures/BLDC Fans) Details of Power Saved</li> <ul> <li>2020-21</li> <li>103820</li> <li>126221</li> <li>32039</li> <li>250252</li> <li>2022-23</li> <li>179775</li> <li>2327569</li> <li>43916</li> <li>814948</li> <li>Total 419454</li> <li>5102559</li> <li>75955</li> <li>1065200</li> </ul> <ul> <li>Total 419454</li> <li>5102559</li> <li>75955</li> <li>1065200</li> </ul> <ul> <li>Average Energy saving by using LED street light 43939 Units</li> <li>Average Energy saving by using LED Tube light fittings</li> <li>75955 Units</li> <li>581056</li> </ul>	Total Saving Units = (4/2020 to 03/2021)-(4/2021 to 03/2022) =       -32039       7.65       -245098         Total Saving Units = (4/2020 to 03/2021)-(4/2022 to 03/2023) =       -116151       7.65       -888555         Total Saving Units for the period 04/2020 to 03/2023       -148190       7.65       -888555         Cafter using LED Fixtures/BLDC Fans) Details of Power Saved       7.65       -1133         1       2020-21       103820       1262369       Units       Amoun         2       2021-22       135859       1512621       32039       250252         3       2022-23       179775       2327569       43916       814948         1       419454       5102559       75955       1065200				
2         2021-22         135859         1512621         32039         250252           3         2022-23         179775         2327569         43916         814948           Total         419454         5102559         75955         1065200           Tirumala Tirupati Devasthanams :: Tirupati Energy Saving Details IN SV ARTS COLLEGE, TIRUPATI ABSTRACT           S.         Description         Energy Saving Units         Energy Saving Amount           1         2         3         3         4	2     2021-22     135859     1512621     32039     250252       3     2022-23     179775     2327569     43916     814948       Total     419454     5102559     75955     1065200	2       2021-22       135859       1512621       32039       250252         3       2022-23       179775       2327569       43916       814948         Total       419454       5102559       75955       1065200         TIRUMALA TIRUPATI DEVASTHANAMS :: TIRUPATI ENERGY SAVING DETAILS IN SV ARTS COLLEGE, TIRUPATI ABSTRACT         S.       Description       Energy Saving Units       Energy Saving Amount         1       2       3       4         1       2       3       4         2       Average Energy saving by using LED street light       43939 Units       336133         2       Average Energy saving by using LED Tube light fittings       75955 10055 List	2       2021-22       135859       1512621       32039       250252         3       2022-23       179775       2327569       43916       814948          Total       419454       5102559       75955       1065200         TIRUMALA TIRUPATI DEVASTHANAMS :: TIRUPATI ENERGY SAVING DETAILS IN SV ARTS COLLEGE, TIRUPATI ABSTRACT         5.       Description       Energy Saving Units       Energy Saving Amount         1       2       3       4         1       2       3       4         1       2       3       4         2       3       4       336133         2       Average Energy saving by using LED street light fittings per year       43939 Units       336133         2       Average Energy saving by using LED Tube light fittings       75955 Units       581056	2         2021-22         135859         1512621         32039         250252           3         2022-23         179775         2327569         43916         814948           Total         419454         5102559         75955         1065200				
2       2021-22       135859       1512621       32039       250252         3       2022-23       179775       2327569       43916       814948         Total       419454       5102559       75955       1065200         TIRUMALA TIRUPATI DEVASTHANAMS :: TIRUPATI ENERGY SAVING DETAILS IN SV ARTS COLLEGE, TIRUPATI ABSTRACT         5,       Description       Energy Saving Units       Energy Saving Amount         1       2       3       3       4	2       2021-22       135859       1512621       32039       250252         3       2022-23       179775       2327569       43916       814948         Total       419454       5102559       75955       1065200         TIRUMALA TIRUPATI DEVASTHANAMS :: TIRUPATI ENERGY SAVING DETAILS IN SV ARTS COLLEGE, TIRUPATI ABSTRACT         5.         Description       Energy Saving Units       Energy Saving Amount         1       2       3       4         1       2       3       4	2       2021-22       135859       1512621       32039       250252         3       2022-23       179775       2327569       43916       814948         Total       419454       5102559       75955       1065200         TIRUMALA TIRUPATI DEVASTHANAMS :: TIRUPATI ENERGY SAVING DETAILS IN SV ARTS COLLEGE, TIRUPATI ABSTRACT         5.       Description       Energy Saving Units       Energy Saving Amount         1       2       3       4         1       2       3       4         1       2       3       4         2       Average Energy saving by using LED street light       43939 Units       336133         2       Average Energy saving by using LED Tube light fittings       25055 Line       336133	2       2021-22       135859       1512621       32039       250252         3       2022-23       179775       2327569       43916       814948         Total       419454       5102559       75955       1065200         TIRUMALA TIRUPATI DEVASTHANAMS :: TIRUPATI ENERGY SAVING DETAILS IN SV ARTS COLLEGE, TIRUPATI ABSTRACT         S.       Description       Energy Saving Units       Energy Saving Amount         1       2       3       4         1       2       3       4         1       2       3       4         2       3       4       336133         2       Average Energy saving by using LED Tube light fittings       75955 Units       581056	2         2021-22         135859         1512621         32039         250252           3         2022-23         179775         2327569         43916         814948           Total         419454         5102559         75955         1065200				
Total     Total     Constraint     State of the stat	Total     Total     Tipe 1     Tipe 1       Total     419454     5102559     75955     1065200       TIRUMALA TIRUPATI DEVASTHANAMS :: TIRUPATI ENERGY SAVING DETAILS IN SV ARTS COLLEGE, TIRUPATI ABSTRACT       S.     Description     Energy Saving Units     Energy Saving Amount       1     2     3     4       1     2     3     4	Total     Total     Tipe 100 (100 (100 (100 (100 (100 (100 (100	Total	Total         419454         5102559         75955         1065200           TIRUMALA TIRUPATI DEVASTHANAMS :: TIRUPATI				
TIRUMALA TIRUPATI DEVASTHANAMS :: TIRUPATI ENERGY SAVING DETAILS IN SV ARTS COLLEGE, TIRUPATI ABSTRACT         s.       Description         N       Description         0.       1         2       3	TIRUMALA TIRUPATI DEVASTHANAMS :: TIRUPATI ENERGY SAVING DETAILS IN SV ARTS COLLEGE, TIRUPATI ABSTRACT         S.       Description         Bescription       Energy Saving Units         1       2         1       2         1       2         1       2         1       2         1       2         1       2         1       2         2       3         4	TIRUMALA TIRUPATI DEVASTHANAMS :: TIRUPATI ENERGY SAVING DETAILS IN SV ARTS COLLEGE, TIRUPATI ABSTRACT         s.       Description       Energy Saving Units       Energy Saving Amount         1       2       3       4         1       2       3       4         1       2       336133       336133         2       Average Energy saving by using LED Tube light fittings       35055 line	TIRUMALA TIRUPATI DEVASTHANAMS :: TIRUPATI ENERGY SAVING DETAILS IN SV ARTS COLLEGE, TIRUPATI ABSTRACT         S.       Description       Energy Saving Units       Energy Saving Amount         1       2       3       4         1       2       3       4         1       2       3       4         2       3       4         1       2       336133         2       Average Energy saving by using LED street light fittings per year       336133         2       Average Energy saving by using LED Tube light fittings /BLDC Fans per year       581056	TIRUMALA TIRUPATI DEVASTHANAMS TIRUPATI				
N     Energy Saving Units     Energy Saving Amount       1     2     3     4	N     Energy Saving Units     Energy Saving Units       0,     2     , 3       1     2     , 3       4     43939 Units     200122	N     Energy Saving Units     Energy Saving Mature       1     2     .3     4       1     Average Energy saving by using LED street light fittings per year     .336133       2     Average Energy saving by using LED Tube light fittings     .3555 limit	N     Energy Saving Units     Energy Saving Amount       1     2     3     4       1     Average Energy saving by using LED street light fittings per year     43939 Units     336133       2     Average Energy saving by using LED Tube light fittings     75955 Units     581056	ABSTRACT				
, 3 4	1 Average Energy saving by using LED street light 43939 Uptr	1     Average Energy saving by using LED street light     43939 Units     336133       2     Average Energy saving by using LED Tube light fittings     35555 Units	1     Average Energy saving by using LED street light fittings per year     3     4       2     Average Energy saving by using LED Tube light fittings 75955 Units     336133	N c. Energy Saving Units Energy Saving Units Amount				
1 Average Energy saving by using LED streat light 12000 to the		fittings per year  2 Average Energy saving by using LED Tube light fittings  336133	fittings per year     43939 Onits     336133       2     Average Energy saving by using LED Tube light fittings     75955 Units     581056	1 Average Energy saying by using LED streat light approximately approxim				
fittings per year 336133	2 Average Energy saving by using LED Take lists and	z Average chergy saving by using LED Tube light fittingel	/BLDC Fans per year 581030	fittings per year 336133				
A laverage foeroy saving by using LED Tube liebt dut	/BLDC Fans per year 581056	/BLDC Fans per year 501050	Tetel	/BLDC Fans per year 581030				
/BLDC Fans per year Soloso Sites Sit			Total 119894 Units 917189	Total 119894 Units 917189				
LAVERAGE FORMY Saving by using LED start inte		fittings per year 336133 2 Average Energy saving by using LED Tube light fittings 75055 Units 336133	fittings per year     45555 Units     336133       2     Average Energy saving by using LED Tube light fittings     75955 Units     581056	ABSTRACT           S,         Description         Energy Saving Units         Energy Saving Units           0,         1         2         , 3         4				

	Units	Cost per unit	Amount (in Rs.)
Total Saving Units = (4/2020 to 03/2021)-(4/2021 to 03/2022) = .	-32039	7.65	-245098
Total Saving Units= (4/2020 to 03/2021)-(4/2022 to 03/2023) =	-116151	7.65	-888555
Total Saving Units for the period 04/2020 to 03/2023 (After using LED Fixtures/BLDC Fans) Details of Power Saved	-148190	Saving	-1133653

		Units	Amount	Powe	r saved
1	2020-21	103820	1262369	Units	Amoun
2	2021-22	135859	1512621	32039	250252
3	2022-23	179775	2327569	43916	814948
	Total	419454	5102559	75955	1065200

5. N	Description	Energy Saving Units	Energy Saving Amount
1	2	, 3	4
	Average Energy saving by using LED street light fittings per year	43939 Units	336133
2	Average Energy saving by using LED Tube light fittings /BLDC Fans per year	75955 Units	581056
-	Total	119894 Units	917189